

University of California Agriculture and Natural Resources







College of Natural and Agricultural Sciences UC Division of Agriculture and Natural Resources Agricultural Experiment Station and Cooperative Extension

Department of Botany and Plant Sciences-072 Riverside, CA 92521-0124

Welcome to Field Day!

On behalf of the entire UCR Turfgrass and Landscape Team, welcome (back) to the 2018 UCR Turfgrass and Landscape Research Field Day. This marks the 11th consecutive year of this event under my watch. Time flies when you're having fun! We continue to strive to make Field Day one of the pinnacle events of our industry – a place where all come together annually to see old friends, share ideas, and learn about world-class research activities at UCR.

It appears that most of the State is once again in a pattern of drier and warmer weather. Provided no unforeseen rain events between the time of writing this and Field Day, you will witness a lot turf under stress today caused by heat, drought, deficit irrigation, and pathogens, just to name a few. Today, you will see and hear about cutting edge new and longstanding research that addresses turfgrass selection, pest, water, and salinity management issues to help mitigate these stresses on turf and landscape plants. For the seventh consecutive year, we welcome several of our industry partners under the Exhibitor's Tent. Please take the time to visit them and learn more about new products and services while enjoying complimentary food and beverages. Last but not least, while this handout serves to give you a brief synopsis of our current research activities for the research tours, you can read or print our full research reports in their entirety from our website, **turfgrass.ucr.edu**.

As you enjoy today's tours, please take a moment to thank those folks, mostly wearing green shirts with our Turfgrass Science logo, who assisted with preparation for this event. Special thanks go to my fellow Field Day planning committee members including Marco Schiavon, Peggy Mauk, Sue Lee, Steve Ries, Sherry Cooper, Kellie McFarland, and Julia Kalika. Production of this publication, signs, and online reports would not have been possible without assistance from Mr. Toan Khuong (Associate Specialist). Staff and students from UCANR, Agricultural Operations and my lab have worked tirelessly to make this event possible and are deserved of your appreciation. Last but not least, very special thanks to all of our industry partners for their generous donations to our turf and landscape programs throughout the year, and especially for today's delicious food and beverages under the shade of tents!

Enjoy Field Day! And we hope to see you again next year on **Thursday**, **September 12**, **2019**.

Sincerely,

Jan HR: (

James H. Baird, Ph.D. Associate Specialist in Cooperative Extension and Turfgrass Science

# 2018 Turfgrass and Landscape Research Field Day Sponsors:

(as of September 6, 2018)

## **Co-Hosts and In-Kind Sponsors**

UC Riverside Department of Agricultural Operations UC Agriculture and Natural Resources

## **Gold Sponsors**

American Sod Farms Bel-Air Country Club Harrell's Intelligro/Petro-Canada Lubricants, Inc. Kurapia Inc. Sygenta

## **Silver Sponsors**

Barenbrug USA FMC

# **Exhibitors:**

A-G Sod Farms, Inc. Aquatrols BASF Bayer Environmental Science Corteva Agriscience Delta Bluegrass Co. Harsco Metals & Minerals IRROMETER Company Inc. Nutrien Solutions Redox Turf SiteOne Soil & Water Consulting Syngenta West Coast Turf

#### Thanks for your support throughout the year!

- AA Equipment
- A-G Sod Farms, Inc.
- Alliance for Low Input Sustainable Turf (A-LIST)
- American Sod Farms
- Anuvia Plant Nutrients
- Aquatrols
- Barenbrug USA
- Baroness
- BASF Specialty Products
- Bayer Environmental Science
- Bel-Air Country Club
- Best West Turf
- CAPCA
- California Golf Course Owners Association
- California Golf Course Superintendents
   Association
- California Turfgrass and Landscape Foundation
- Coachella Valley Water District
- Corteva Agriscience
- Crop Production Services
- Delta Bluegrass Company
- DLF-Pickseed
- Emerald Sod Farm
- Ewing Irrigation
- Exacto
- Florasource
- FMC
- Gearmore
- Golf Course Superintendents Association of Northern California (GCSANC)
- Golf Course Superintendents Association of Southern California (GCSASC)
- Golf Ventures West
- Gowan Turf & Ornamental
- Grasspoint Enterprises USA
- Grigg Brothers/Brandt
- Harrell's
- Harsco Metals & Mineral
- Helena Agri-Enterprises
- Hi-Lo Desert Golf Course Superintendents
   Association
- Intelligro/Petro-Canada Lubricants, Inc.
- Irrometer Co. Inc.
- Jacklin Seed by Simplot
- JRX Biotechnology
- Kurapia Inc.
- Laguna Seca Golf Course
- La Quinta Country Club
- Links Seed
- Loveland Products
- Martis Camp Club
- Meadow Club
- Metropolitan Water District of Southern California
- Mitchell Products
- Moghu Research Center
- National Turfgrass Evaluation Program (NTEP)

- North Ridge Country Club
- Nufarm Americas
- Numerator Technologies
- Nutrien Solutions
- Ocean Organics
- OGT
- Pace Turfgrass Research Institute
- Pacific Sod
- Pasatiempo Golf Course
- PBI Gordon
- Precision Laboratories
- Pure Seed Testing
- P.W. Gillibrand Co.
- Quali-Pro
- Redox Turf
- San Clemente Golf Course
- San Diego Golf Course Superintendents
   Association
- Scotts Company
- Seed Research of Oregon
- SePro
- Sierra Nevada Golf Course Superintendents
   Association
- Sierra Pacific Turf Supply
- Simplot Partners
- Sipcam Agro
- SiteOne Landscape Supply
- Soil and Water Consulting
- Solutions 4Earth
- Southern California Golf Association
- Southern California Section, Professional Golfers' Association of America
- Southern California Turfgrass Council
- Southern California Turfgrass Foundation
- Southland Sod Farms
- Sports Turf Managers Association-Greater L.A. Basin and Southern California Chapters
- Spyglass Hill GC
- Stover Seed Company
- Sun City Palm Desert
- Syngenta Professional Products
- Target Specialty Products
- Tee 2 Green
- Toro Company
- Turf Star
- Turf Rescue
- Turfgrass Water Conservation Alliance (TWCA)
- United Phosphorus, Inc.
- United States Golf Association (USGA)
- West Coast Turf

Wilbur-Ellis

Yara

4

Western Municipal Water District

# CIMIS Data Sep. 2017 – Aug. 2018

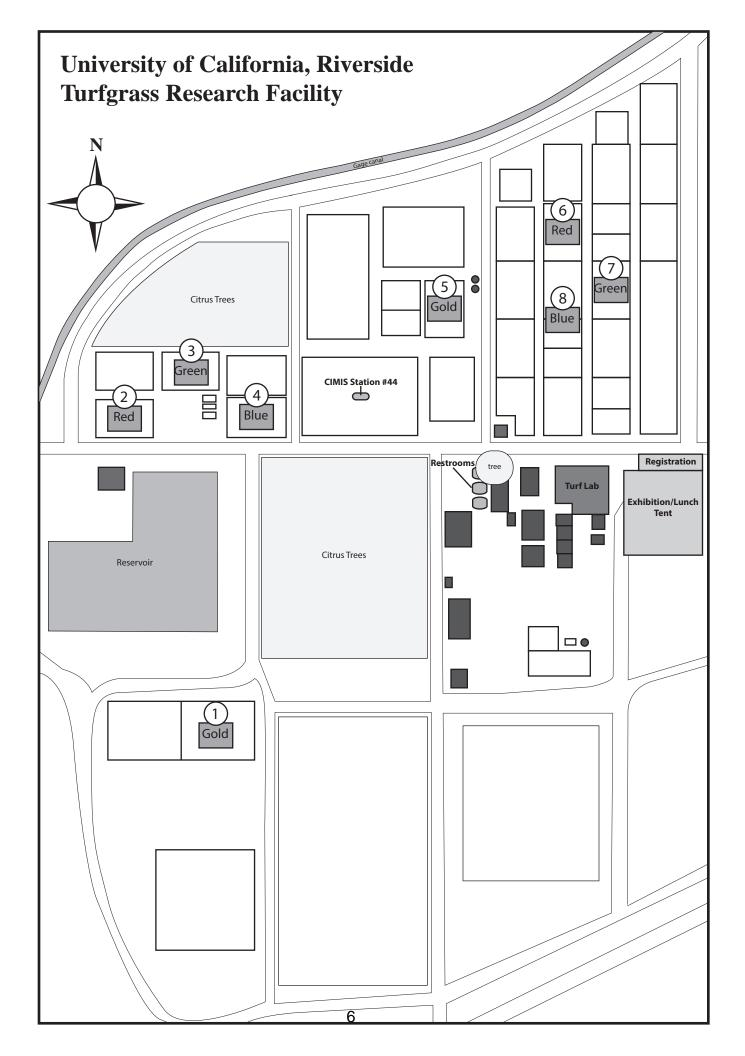
Los Angeles Basin-U.C. Riverside - #44

Month Year	Tot ETo (in)	Tot Precip (in)	Avg Sol Rad (Ly/day)	Avg Vap Pres (mBars)	Avg Max Air Tmp (F)	Avg Min Air Tmp (F)	Avg Air Tmp (F)	Avg Max Rel Hum (%)	Avg Min Rel Hum (%)	Avg Rel Hum (%)	Avg Dew Point (F)	Avg Wind Speed (mph)	Avg Soil Temp (F)
Sep 2017	4.92 K	0.06	421	16.6 K	87.1 K	62.2 K	73.4 K	86 K	36 K	60 K	57.0 K	4.1 K	74.3 K
Oct 2017	4.54 K	0.00	354	10.8 K	85.8 K	57.8 K	70.6 K	74 K	24 K	47 L	45.1 L	3.9 K	67.4 K
Nov 2017	2.35 K	0.04	235	11.2 K	76.3 K	52.4 K	63.1 K	83	36	58 K	46.4 K	3.1	62.7 K
Dec 2017	3.09	0.00	234	4.9	73.4 K	45.8	58.4 K	51	16	30 K	24.5 K	4.0 K	52.5 K
Jan 2018	2.41 K	1.65	230	8.8 K	72.6	47.2 K	58.6 K	78	31	52 L	39.1 L	3.2	55.0 K
Feb 2018	3.17	0.30	342	7.0	69.7 K	43.7 K	56.1	76	24	47	34.4	3.7	56.4 K
Mar 2018	3.81	1.64	373	10.4 K	69.2	47.7	57.8	88	39	62 L	42.9 L	3.9 K	60.3 L
Apr 2018	5.69 K	0.00 K	509 K	10.4 K	76.9 K	51.6	63.4 K	82 K	32 K	54 K	44.4 K	4.5 K	65.0 K
May 2018	5.57	0.27	553 K	12.7	75.4	54.7	63.7	85	45	64	50.6	4.3 K	68.6
Jun 2018	7.61	0.00	729 K	14.9	86.3	58.9	71.0	85	34	58	55.1	4.4 K	73.9
Jul 2018	8.04 K	0.04 K	651 K	17.7 K	95.8 L	67.7 K	80.8 K	78 K	31 K	50 K	59.8 K	4.1	78.8
Aug 2018	7.35	0.00	601	17.6 K	92.8	66.3	78.2	81	32	54 K	59.8 K	3.9	77.8
Totals/Avgs	58.55	4.00	436	11.9	80.1	54.7	66.3	79	32	53	47	3.9	66.1

M – All Daily Values Missing
J – One or More Daily Values Missing

#### K – One or More Daily Values Flagged L – Missing and Flagged Daily Values

$W/m^2 = 2.065 \text{ Ly/day}$	25.4  mm = inch	C = 5/9 * (F - 32)
m/s = 2.24 mph		kPa = 10 mBars



## 2018 Turfgrass and Landscape Research Field Day Agenda

<u>7:00 AM</u>	Exhibitor set-up
<u>7:30-8:30 AM</u>	Registration and Trade Show
<u>8:30 AM</u>	Welcome and Introductions Peggy Mauk and Jim Baird
<u>8:40-10:00 ам</u>	Field Tour Rotation #1 (20 minutes per station)
Stop #1 Gold Tent:	Improvement of Bermudagrass, Kikuyugrass, and Zoysiagrass for Winter Color Retention and Drought Tolerance Adam Lukaszewski and Marta Pudzianowska
Stop #2 Red Tent:	USGA/NTEP Cool-Season Water Use Trial Marco Schiavon
Stop #3 Green Tent.	Evaluation of Fungicides for Control of Anthracnose Diseases on Annual Bluegrass Putting Greens Pawel Petelewicz
Stop #4 <i>Blue Tent</i> :	Evaluation of Fertilizer Products and Formulations on Bermudagrass Turf; A New Postemergence Grass Herbicide for Warm-Season Turf Jim Baird
<u> 10:00 – 10:30 ам</u>	Break and Trade Show
	Important Plant-Parasitic Nematodes in California Turf grasses Ole Becker and Jennifer Becker
<u> 10:30 – 11:50 ам</u>	Field Tour Rotation #2 (20 minutes per station)
Stop #5 Gold Tent.	Management of Salinity and Rapid Blight Disease on Annual Bluegrass Putting Greens Jim Baird
Stop #6 Red Tent:	Broadleaf Herbicide Safety and Water Use on Kurapia Pawel Orlinski
Stop #7 Green Tent:	Wetting Agents for Water Conservation on Bermudagrass Turf Marco Shiavon
Stop #8 <i>Blue Tent</i> :	Evaluation of Fungicides for Control of <i>Pythium Blight</i> Disease on Perennial Ryegrass Turf Pawel Petelewicz
<u> 12:00 — 1:30 рм</u>	Barbeque Lunch and Trade Show
<u>1:30 рм</u>	Adjourn

Please go on-line and fill out the evaluation form at <a href="http://ucanr.edu/turf2018eval">http://ucanr.edu/turf2018eval</a>.

# Trade Show Presentation: Important Plant-Parasitic Nematodes in California turf grasses



J. Ole Becker and Jennifer Smith Becker Dept. Nematology University of California, Riverside, CA 92521



Plant-parasitic nematodes are often severe pathogens in many crops, including turf grasses. In California, only a few species constitute a significant damage threat for golf courses and sports areas. Although many nematode species feed on grassroots, an otherwise healthy lawn can tolerate most ecto- and endoparasitic nematodes. The following illustrates noted exceptions.

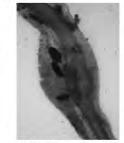
#### Root-knot nematodes (Meloidogyne spp.)

Several species of these endoparasitic nematodes can parasitize and reproduce well on turf grasses. In contrast to many other host plants, *Meloidogyne*-induced root galls are very small on grasses. The galls are often invaded by soil microorganisms that accelerate root decomposition.



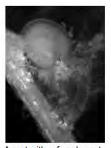
2<sup>nd</sup> stage juveniles (J2)

invading a root tip



J3 feeding on giant cells surrounded by vascular tissue.

#### Sting nematode (Belonolaimus longicaudatus)



A root with a female rootknot nematode and its eggs

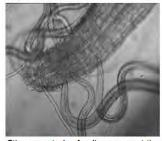


Galled turf grass roots, discolored in response to the invasion of various soilborne microbes.

These invasive ectoparasites are aggressive root feeders on many crops. They require moist, sandy, and warm (> 70°F) soils. Their long mouth stylet can damage the growing zone in roots. Since their discovery in Coachella V alley golf courses in 1992, regulatory restrictions, as well as research and extension activities by UCR Nematologists, have prevented further spread.



Foliar symptoms caused by root feeding activity of Sting nematodes



Sting nematodes feeding on a root tip



A Sting nematode parasitized by *Catenaria* sp.



Bacterial hyperparasites Pasteuria usgae on a Sting nematode


Pacific shoot gall nematode (Anguina pacificae) These nematodes cause galls at the stem base of annual bluegrass (*Poa annua*). The disease stunts the shoots, leads to branching, with Poa greens becoming sparse and pitted. Cool temperatures with high humidity allow juveniles to reach young shoot tips for infection. These environmental conditions limit the distribution of *A. pacificae* to northern coastal California.



Anguina pacificae with egg



Poa annua shoots with nematode-induced galls.





A. pacificae-infested P. annua green; right, fluopyram treated.

Acknowledgements: The research and extension activities associated with this poster were supported in part by the University of California Agriculture & Natural Resources, UC Riverside's College of Natural and Agricultural Sciences, and UCR's Department of Nematology.

#### Stop #1: Improvement of Bermudagrass, Kikuyugrass, and Zoysiagrass for Winter Color Retention and Drought Tolerance

Marta Pudzianowska, Adam J. Lukaszewski, and Jim Baird Department of Botany & Plant Sciences University of California, Riverside, CA 92521

#### **Project Milestones Since Field Day 2017:**

- ✓ Planted ca. 750 bermudagrass hybrids generated by open pollination of selected collection accessions.
- ✓ Continued crossing of UCR bermudagrass accessions, with emphasis on genotypes possessing desirable winter color retention, early spring green-up, and drought tolerance.
- ✓ Evaluating ca. 1,000 bermudagrass and zoysiagrass accessions in replicate plots from University of Florida, Oklahoma State University, Texas A&M, and UCR for winter color retention.
- ✓ Second screening of UCR bermudagrass hybrids, this time for suitability for lawns.
- ✓ Continued evaluation of 12 of our most promising bermudagrass hybrids or accessions in comparison to Tifway, TifTuf, and Bandera cultivars for fairways/athletic fields (0.5 in mowing height) and lawns/rough (2.0 in mowing height).
- ✓ Evaluating UCR kikuyugrass collection accessions for drought tolerance and winter color retention.
- ✓ Started crossing of UCR kikuyugrass accessions selected for desirable quality traits, drought tolerance and winter color retention.
- ✓ Planted ca. 100 selected kikuyugrass seedlings obtained from wild-type seed stocks.

#### Background and Justification:

Despite attempts by the turfgrass industry to develop cool-season turfgrasses with improved drought tolerance, repeated testing in Riverside, CA (a Mediterranean climate characterized by hot, dry summers with less than 200 mm of annual rainfall) has demonstrated that even the most drought tolerant cool-season cultivars do not even come close to the warm-season species in terms of drought tolerance and water use efficiency. With water supplies in California uncertain, the future of turfgrass and other landscapes is shaky. Use of drought tolerant plant species should be at the forefront of water conservation management plans for golf courses and other landscapes. Warm-season or C4 grasses are better adapted to warmer, drier climates and use at least 20% less water compared to cool-season grasses, yet their use in California and abroad

is limited primarily due to the aesthetics of winter dormancy. Thus, we strive to improve winter color retention in and therefore greater acceptance of warm-season turfgrasses for regions where these grasses are adapted. In addition, drought tolerance is not created equal both among and within warm-season species. While buffalograss is considered to be among the most drought tolerant of the warm-season turfgrass species, the primary mechanism for this is drought avoidance by summer dormancy. In California, general observations are that bermudagrass retains the best quality and green color under drought or deficit irrigation, although differences within cultivars are less substantiated. Other warm-season species appear to possess "lesser" drought tolerance, but zoysiagrass and kikuyugrass are best able retain green color longer in response to cooler temperatures. Thanks to support from the California Turfgrass and Landscape Foundation (CTLF), United States Golf Association (USGA), Metropolitan Water District (MWD) of Southern California, and Western Municipal Water District (WMWD) we are able to continue this project with full speed ahead.

#### Project Objectives:

- 1. Develop bermudagrass, kikuyugrass, and zoysiagrass turf-type genotypes with improved winter color retention and drought tolerance for Mediterranean and arid climates.
- 2. Screen a large collection of bermudagrass and zoysiagrass genotypes from the University of Florida, Oklahoma State University, Texas A&M, and UCR for winter color retention and drought tolerance in Riverside CA.
- **3.** Develop techniques to reduce kikuyugrass ploidy level to diploid by androgenesis to reduce aggressiveness and improve turf quality and playability characteristics.
- **4.** Utilize Diversity Arrays Technology (DArT) genetic markers to aid in breeding efforts and marker-assisted selection.

#### Bermudagrass:

Bermudagrass is commonly used throughout the southern U.S. and is considered the "go to" warm-season species for many golf courses and athletic fields in California. Its major disadvantage is winter dormancy. Our project focuses on this issue, with the primary goal of shortening winter dormancy (if it can be eliminated at all, it certainly would not be a single step process). For this purpose we established a collection of all six Cynodon species in Riverside, by requesting samples from the USDA and several other sources. At present the collection approaches 160 accessions; all six species are represented by at least one genotype each. The collection also includes a growing number of samples collected locally, or donated to us by others. These are mostly from abandoned or heavily travelled sites, including a spot in Coachella Valley where no irrigation water was applied for at least three consecutive (and very dry) years. We started intercrossing these species and generated a large number of interspecific hybrids. Some of these were created by controlled one x one cross hybridization (both parents are known) using the detached tiller approach; many others were created by open pollination among the collection accessions. In this case only the female parent is known. The hybrids show variation for every observable characteristic, including the

onset of winter dormancy and spring greenup. After evaluating hybrids and collection accessions for winter color retention and visual quality they are being intercrossed on the assumption that the next generation hybrids may show reduced dormancy period. New sets of hybrids were also generated, by open pollination of selected collection accessions. To go back to much more successful cross-pollinations from several years ago we have established a new crossing block on an exposed site with more morning winds. In the meantime, the best-looking hybrids were tested in various environments including: the Coachella Valley Agricultural Research Station in Thermal, CA; Arizona Country Club in Scottsdale, AZ; and The Preserve Golf Club in Carmel, CA. Dramatic differences in their behavior were clearly evident and the best of these hybrids are being used in subsequent tests. Two years ago relative drought tolerance of selected hybrids and collection accessions was tested and two of our hybrids survived it in good shape. Because of new plantings in this area test couldn't be repeated. New dry-down testing area will be established early next year to repeat the test on previously evaluated hybrids and the best of new hybrids obtained this year. To establish the parentage of the existing hybrids, the collection and a sample of hybrids were genotyped using DArT technology. The results were confusing suggesting that some accession designations may be incorrect (some accessions group with species other than those listed); in several cases the accessions appear to be amphiploid, as they share markers of two (or even more, up to four) original known diploid species. This makes tracking the parentage difficult. Second genotyping performed last winter, including new samples from USDA, suggests that some accessions may be indeed designated incorrectly, since they grouped closely with USDA samples, but with species other than listed, as in the first genotyping results. Analysis showed also that our best hybrids grouped together with C. transvaalensis accessions.

Twelve of our most promising accessions or hybrids chosen in 2017 were further evaluated in larger, replicated plots (for more realistic cultural care and better evaluation of quality characteristics) across several climatic zones in California. UCR entries included: 10-9, 15-4, 16-6, 17-8, TP1-1, TP1-2, TP3-2, TP5-4, TP6-3, BF1, BF2 and NRCC12. These are being compared with four widely used or new cultivars: Bandera, Santa Ana, TifTuf and Tifway. Experiments were designed as randomized blocks with three replications. Three locations in California were chosen for establishing the trial: University of California, Riverside (Riverside, Inland Southern California); Coachella Valley (Thermal, Low Desert) and Fairfax (Northern California). Plots (5' x 5') were established from 2.5-inch plugs on May 22, 2017 in Riverside; June 14, 2017 in Coachella Valley; and June 22, 2017 in Fairfax. During the first year of the test dynamics of establishment were measured and after obtaining full cover, visual turf quality, winter color retention, Normalized Difference Vegetation Index (NDVI) and Dark Green Color Index (DGCI, using Digital Image Analysis) were evaluated. In spring 2018 plots at University of California Riverside and West Coast Turf were divided in half to test suitability both for golf courses and lawns. For this purpose half of the each plot was mowed in 0.5 in 3 times a week and the other half in 2.0 in once a week. The higher mowed part of the plot, beside visual quality, NDVI and DGCI was also evaluated for color, scalping injuries and flowering in the spring.

First year of the study showed that among evaluated hybrids TP 6-3, TP 3-2 and NRCC12 were the fastest growing accessions in Southern California, while 10-9 and 15-4 in Northern California (data not shown). During further evaluation only TP 6-3 showed good visual turf quality and winter color retention, supported by high NDVI and DGCI values in all three areas, placing this hybrid in the highest position of the ranking (Table 1). Over the year of testing also 17-8 and BF1 turned out to be among the best evaluated hybrids, both in Southern and Northern California. BF1 seems to be better adapted to cooler areas. The best of commercial cultivars, TifTuf, showed high ranks in visual quality and NDVI, especially in the desert and in Northern California, however taking into account all analyzed factors, it doesn't outmatch UCR entries. When tested for lawns and mowed at 2.0 in, our entries haven't exceeded the best of commercial cultivars, Tifway 419 (Table 2). However, two of them (17-8 and BF2) seem to be more suitable for lawns than other tested commercial cultivars Bandera and TifTuf.

Table 1. Ranking of twelve bermudagrass hybrids and three commercial cultivars – fairway height (0.5 in mowing height).

	Visua	I Quality	/ (1-9)	Visu	al Color		Ν	DVI (0-	1)	D	GCI (0-	1)	General
Code	UCR	WCT	MC	UCR	WCT	MC	UCR	WCT	MC	UCR	WCT	MC	ranking
10-9	11	8	1	7	7.5	5.5	4	7	10.5	3	7	4	75.5
15-4	7	13	6	8	10	7	7	9	13	9	9	8	106.0
16-6	8.5	7	6	11	7.5	11.5	11	12	9	11	10	10	114.5
17-8	2	3	2	3	6	3	2	4	5	2	6	5	43.0
TP1-1	14	11	11	14	15	13.5	14	14	12	14	14	15	161.5
TP1-2	12	9	13.5	13	12	11.5	13	13	15	15	12	13	152.0
TP3-2	8.5	10	13.5	12	9	8.5	12	10	10.5	12	11	11	128.0
TP5-4	15	14	12	15	13	13.5	15	15	14	13	13	12	164.5
TP6-3	1	2	6	1	3	4	1	3	3	1	3	3	31.0
BF1	3	6	3.5	4	2	2	8	2	4	7	1	1	43.5
BF2	4	4	10	2	4	5.5	6	6	6	6	2	6	61.5
NRCC12	13	15	15	10	14	10	10	11	7	10	15	14	144.0
Bandera	10	12	9	9	11	1	9	8	8	4	8	2	91.0
Tifway 419	5	5	8	5	1	15	5	5	2	5	4	7	67.0
Tif Tuf	6	1	3.5	6	5	8.5	3	1	1	8	5	9	57.0

UCR – University of California Riverside; WCT – West Coast Turf, Thermal; MC – Meadow Club, Fairfax NDVI – Normalized Difference Vegetation Index; DGCI – Dark Green Color Index

— Hybrids with the highest ranks

Code	Qualit	y (1-9)	Color	· (1-9)	NDVI	(1-9)	DGC	l (0-1)		lping -9)		ering -9)	General Ranking
	UCR	WCT	UCR	WCT	UCR	WCT	UCR	WCT	UCR	WCT	UCR	WCT	
10-9	7	8	14	10	3.5	8	6	5	1.5	9	3	6.5	81.5
15-4	11	12	3	12	8	9	8	7	10.5	8	4	1.5	94.0
16-6	13	9	10	11	13	11	11	11	8.5	13	12.5	6.5	129.5
17-8	3	3	3	3.5	1	2	1	9	4	7	1.5	12	50.0
TP1-1	12	12	15	14.5	12	13	14	13	7	11	11	4	138.5
TP1-2	9.5	7	8.5	6	14	12	15	10	14.5	14	7	10.5	128.0
TP3-2	8	12	11.5	13	11	14	12	14	6	12	12.5	8.5	134.5
TP5-4	14	14	8.5	9	15	15	9	12	13	15	7	10.5	142.0
TP6-3	2	6	3	6	6	5	4	8	12	10	1.5	8.5	72.0
BF1	4	5	3	6	7	6	7	3	8.5	5.5	9	3	67.0
BF2	1	4	3	8	2	4	3	2	1.5	5.5	7	5	46.0
NRCC12	15	15	13	14.5	9.5	10	13	15	14.5	1	14	15	149.5
Bandera	9.5	10	6.5	3.5	9.5	7	5	4	10.5	3.5	5	14	88.0
Tifway 419	5.5	2	6.5	1.5	5	3	2	1	4	3.5	10	1.5	45.5
TifTuf	5.5	1	11.5	1.5	3.5	1	10	6	4	2	15	13	74.0

Table 2. Ranking of twelve bermudagrass hybrids and three commercial cultivars – lawns (2.0 in mowing height).

UCR – University of California Riverside; WCT – West Coast Turf, Thermal; MC – Meadow Club, Fairfax NDVI - Normalized Difference Vegetation Index; DGCI - Dark Green Color Index

- Hybrids with the highest ranks

#### Kikuyugrass:

Kikuyugrass is a warm-season species that originated from the east African Highlands and now inhabits every continent except Antarctica (Mears, 1970). It was first imported into California in the 1920s for soil erosion control on hillsides and riverbanks (Garner, 1925); however, it quickly spread to colonize much of coastal southern and central California. Today, kikuyugrass is officially considered as an invasive weed with sale and transport prohibited in several California counties. Furthermore, it is on the Federal Noxious Weed list, which restricts importation of germplasm into the country and across state boundaries (USDA, 2012). Kikuyugrass spreads aggressively by rhizomes, stolons, and seed (Youngner et al., 1971). Also found in Hawaii and scantly in Arizona, the species is well suited to Mediterranean climates like California because it can photosynthesize across a wide temperature range as evidenced by its superior winter color retention among the warm-season turfgrasses (Wilen and Holt, 1995). These characteristics have allowed kikuyugrass to invade areas including golf courses, athletic fields, and lawns, where it often becomes the dominant managed turfgrass species rather than attempts to selectively remove it (Gross, 2003). In previous years we have sampled kikuyugrass from throughout California, from our collection at UCR (ca. 20-25 yrs. old), as well as Hawaii and Australia. A total of 20,000 single nucleotide polymorphism (SNP) markers were discovered using the Diversity Arrays Technology sequencing (DArTseq) platform. The hierarchical plot, gap statistics, and the principal coordinate analysis showed that the 336 accessions separated into three main clusters. Seventy-seven percent of the total genetic variation was due to within population

variation, while 23% represented among population variation. This means that there is relatively little variation among known sources of the grass. Accessions from Australia and Hawaii showed a much broader degree of genetic diversity than our California samples and would be valuable stock for breeding should such effort become feasible and the exchange of germplasm possible. The level of variation is not impressive, but it does offer hope that progress by selection is possible, even if no germplasm can be imported. Last year we established a collection of available genotypes representing the greatest genetic diversity and conducted dry down events to select for improved drought tolerance. Accessions were also evaluated for turf quality and winter color retention. Stolons from genotypes showing the best quality, drought tolerance and color retention were planted in pots and are being used for crossing. Last year, we located seed stocks of the grass (from about 20-25 years back) and established ca. 400 individual seedlings. These were individually assessed, selected for best suitability for turf, and added to our collection. Selected accessions will be intercrossed and new hybrids screened and selected for further evaluation. Kikuyugrass is tetraploid (presumably autotetraploid). It is very vigorous and aggressive. Autotetraploids in general are larger and more vigorous than their diploid predecessors. We assume that ploidy reduction will automatically reduce vigor and plant size, perhaps creating turf with much finer texture, and less aggressive growth. Two attempts to reduce ploidy via androgenesis have been made. There is no known technology adapted to this species and the species appears to be recalcitrant. We managed to determine the best methods to collect the material and apply external stresses to induce the switch from gametophytic to sporophytic pathway of microspore development, however none of these microspores managed to survive and form a new plant. We must try this approach in different seasons; perhaps the microspores will be more amenable to manipulation than in summer. Our assumption in this approach is that reduction of ploidy level to diploid will reduce plant vigor and size. We cannot predict, however, if such diploids will be fertile. In Festulolium where we reduced the ploidy level from tetraploid to diploid (Kopecky et al., 2005), some diploid individuals were in fact fertile and could be intercrossed to generate viable populations. Whether this will work in kikuyugrass is an open question; much depends on the level of differentiation of the genomes in the tetraploid, of which there are no data available.

#### Zoysiagrass:

Zoysiagrass (Zoysia sp.) is generally considered to have optimal winter color retention among the warm-season turfgrasses. UCR has some tradition in breeding of Zoysiagrass. In the 1980's UCR released cv. 'El Toro', a Z. japonica accession developed by the late Dr. Victor B. Youngner (Gibeault, 2003). El Toro had a faster establishment rate, better late season color and more rapid spring green-up than other Z. japonica grasses, and less thatch production. This release was followed by two cultivars, 'De Anza' and 'Victoria' which were created by a complex hybridization 'El Toro' x hybrid (Z. matrella x (Z. japonica x Z. tenuifolia). De Anza is known for very good winter color retention. Unfortunately, all but a handful of germplasm from those breeding efforts has disappeared and if the breeding is to be initiated again, a new germplasm collection has to be established. As described below, we have acquired sample accessions from existing germplasm collections and breeding programs to be screened under Southern California conditions for their winter color retention and other critical turf characteristics. If UCR reenters zoysiagrass breeding, early on progress will be slow, given the long establishment time for zoysiagrass. However, once interesting accessions are identified and hybrids are made (by us or other breeding programs), progress should accelerate rapidly.

#### Winter Color Retention Germplasm Evaluation:

In an effort to help expedite development of warm-season turfgrasses with improved winter color retention and drought tolerance, bermudagrass germplasm from Oklahoma State University and the University of Florida and zoysiagrass germplasm from Texas A&M University and the University of Florida is now under evaluation in Riverside, CA together with bermudagrass, zoysiagrass, and kikuyugrass germplasm from UCR. Replicate space plantings were established in fall 2016. Starting the winter 2017/2018 accessions are being evaluated for winter color retention and spring green-up, along with turf quality evaluation during the summer season. In addition, tolerance to deficit irrigation will be evaluated. Ratings include visual and NDVI analysis.

#### **References**

Garner, E.S. (1925) Kikuyu Grass. USGA Green Section Record. 5:252-253.

- Gibeault, V. 2003. Zoysiagrass for California. Calif. Turfgrass Cult. 53:2:1-3.
- Gross, P. J. 2003. Looking kindly at kikuyugrass. USGA Greens Section Record. 41:2-8.
- Kopecky, D., A.J. Lukaszewski and V. Gibeault. 2005. Reduction of ploidy level by androgenesis in intergeneric Lolium-Festuca hybrids for turf grass breeding. Crop. Sci. 45:274-281.
- Mears, P.T. 1970. Kikuyu- (Pennisetum Clandestinum) as a Pasture Grass- A Review. Trop. Grassl. 4:139-152.
- United States Department of Agriculture. 2012. Federal Noxious Weed List. https://plants.usda.gov/java/noxious?rptType=Federal (accessed12 March. 2014).
- Wilen, C.A., and J.S. Holt. 1996. Physiological mechanisms for the rapid growth of Pennisetum clandestinum in Mediterranean climates. Weed Res. 36:213-225.
- Youngner, V.B., W.W. Wright, and E. Zimmerman. 1971. Kikuyugrass-its management and control. Calif. Turfgrass Cult. 21:1-3

#### Acknowledgments:

Thanks to the CTLF, USGA, MWD, WMWD, West Coast Turf, Meadow Club, and Arizona Country Club for their support of this research.

#### Stop #2: USGA/NTEP Cool-Season Water Use Trial

#### Marco Schiavon, Chiara Toniatti, Pawel Orlinski, Alessio Forconi, and Jim Baird Department of Botany and Plant Sciences University of California, Riverside, CA 92521

#### Objectives:

The National Turfgrass Evaluation Program (NTEP) is designed to develop and coordinate uniform evaluation trials of turfgrass varieties and promising selections in the United States and Canada. Test results can be used by national companies and plant breeders to determine the broad picture of the adaptation of a cultivar. Results can also be used to determine if a cultivar is well adapted to a local area or level of turf maintenance. For more information, please visit ntep.org. The objectives of the 2016 National Cool-Season Water Use and Drought Resistance Test is to identify Kentucky bluegrass, tall fescue and perennial ryegrass cultivars that are best adapted to deficit irrigation and drought conditions.

#### Materials and Methods:

The study was seeded on November 1, 2016 and let establish during the winter and the spring with abundant water. The entry list for the NTEP trial can be found in Table 1. Plots were irrigated using deficit irrigation, consisting of three irrigation regimes (80%, 60% and 40%  $ET_{os}$  replacements) for 3 months (from June 27 to October 21) in 2017, and subsequently watered at 100% ET replacement until May 31 2018. Deficit irrigation in 2018 was resumed on June 1 and will last until September 30. Plots are mowed at 2.5 inch and fertilized with 0.33 lb N/month. Visual quality (1-9, 9 = best) and percent green cover (digital image analysis) were taken weekly during deficit irrigation and recovery.

#### Results

As observed in 2017, no cultivar was able to withstand three months of 40%  $ET_{os}$  replacement irrigation with the highest % green cover recorded at 28% and 24% for tall fescue and Kentucky bluegrass, respectively (Tables 2 and 3). Cultivars watered at 60%  $ET_{os}$  performed slightly better than 2017, with only one cultivar of tall fescue ('BarRobusto') and four of Kentucky bluegrass ('Babe', 'BAR PP 110358', 'NAI-13-132', and 'PST-K15-169' losing more than 50% ground cover. The best cultivar at 80%  $ET_{os}$  was 'Catalyst' for tall fescue with 71% ground cover (Table 2), and 'PST-K13-141' for Kentucky bluegrass with 77% ground cover (Table 3). No statistical differences were detected in the majority of tall fescue and Kentucky bluegrass cultivars between 40% and 60%  $ET_{os}$  replacements.

Entry Number	Species	Name
1	Kentucky Bluegrass	BAR PP 110358
2	Kentucky Bluegrass	Barrari
3	Kentucky Bluegrass	Everest
4	Kentucky Bluegrass	Blue Note
5	Kentucky Bluegrass	Babe
6	Kentucky Bluegrass	NAI-13-132
7	Kentucky Bluegrass	NAI-13-14
8	Kentucky Bluegrass	Blue Devil
9	Kentucky Bluegrass	Dauntless
10	Kentucky Bluegrass	PST-K13-137
11	Kentucky Bluegrass	PST-K13-143
12	Kentucky Bluegrass	PST-K15-169
13	Kentucky Bluegrass	PST-K11-118
14	Kentucky Bluegrass	PST-K13-141
15	Kentucky Bluegrass	Midnight
16	Perennial Ryegrass	SR 4650
17	Tall Fescue	BarRobusto
18	Tall Fescue	BAR FA 121095
19	Tall Fescue	DLFPS 321/3677
20	Tall Fescue	DLFPS 321/3679
21	Tall Fescue	DLFPS 321/3678
22	Tall Fescue	Nonet
23	Tall Fescue	GO-AOMK
24	Tall Fescue	Supersonic
25	Tall Fescue	Titanium 2LS
26	Tall Fescue	Thor
27	Tall Fescue	Thunderstruck
28	Tall Fescue	RS4
29	Tall Fescue	Kingdom
30	Tall Fescue	MRSL TF15
31	Tall Fescue	Catalyst
32	Tall Fescue	Stetson II
33	Tall Fescue	PST-5SDS
34	Tall Fescue	PST-R511
35	Tall Fescue	LTP-SYN-A3
36	Х	Х

Table 1. Entry list for the 2016 National Cool-Season Water Useand Drought Resistance Test.

Plot plan of for the 2016 National Cool-Season Water Use and Drought Resistance Test.

#### North —

80% ET
--------

80% ET	1	2	3	4	5	6	7	8	9	10	11	12	13	14	15	16	17	18
	Х	35	34	33	32	31	30	29	28	27	26	25	24	23	22	21	20	19
	5	9	7	1	11	15	13	2	12	3	14	6	10	8	4	Х	16	32
	17	24	20	29	34	21	18	26	19	22	28	33	35	31	27	30	25	23
	6	4	8	12	10	3	15	11	13	7	2	14	1	5	9	16	Х	28
	25	22	30	23	19	17	24	21	33	31	18	29	20	26	32	35	27	34
40% ET	1	2	3	4	5	6	7	8	9	10	11	12	13	14	15	16	17	18
	Х	35	34	33	32	31	30	29	28	27	26	25	24	23	22	21	20	19
	5	9	7	1	11	15	13	2	12	3	14	6	10	8	4	Х	16	32
	17	24	20	29	34	21	18	26	19	22	28	33	35	31	27	30	25	23
	6	4	8	12	10	3	15	11	13	7	2	14	1	5	9	16	Х	28
	25	22	30	23	19	17	24	21	33	31	18	29	20	26	32	35	27	34
ET 60%	1	2	3	4	5	6	7	8	9	10	11	12	13	14	15	16	17	18
	Х	35	34	33	32	31	30	29	28	27	26	25	24	23	22	21	20	19
	5	9	7	1	11	15	13	2	12	3	14	6	10	8	4	Х	16	32
	17	24	20	29	34	21	18	26	19	22	28	33	35	31	27	30	25	23
	6	4	8	12	10	3	15	11	13	7	2	14	1	5	9	16	Х	28
	25	22	30	23	19	17	24	21	33	31	18	29	20	26	32	35	27	34

Cultivar	$ET_{os}$	Cover (%)	MSGroup	Cultivar	$ET_{os}$	Cover (%)	MSGroup
BAR FA 121095	0.4	19	klmn	Nonet	0.4	24	klm
BAR FA 121095	0.6	61	abcdefghi	Nonet	0.6	53	fghij
BAR FA 121095	0.8	67	abcd	Nonet	0.8	66	abcd
BarRobusto	0.4	20	klmn	PST-5SDS	0.4	24	klm
BarRobusto	0.6	49	j	PST-5SDS	0.6	62	abcdefgh
BarRobusto	0.8	61	abcdefghi	PST-5SDS	0.8	69	ab
Catalyst	0.4	19	klmn	PST-R511	0.4	17	klmn
Catalyst	0.6	61	abcdefghi	PST-R511	0.6	57	defghij
Catalyst	0.8	71	a	PST-R511	0.8	65	abcde
DLFPS 321/3677	0.4	16	lmn	RS4	0.4	13	mn
DLFPS 321/3677	0.6	55	efghij	RS4	0.6	65	abcde
DLFPS 321/3677	0.8	64	abcdef	RS4	0.8	67	abcd
DLFPS 321/3678	0.4	24	kl	Stetson II	0.4	19	klmn
DLFPS 321/3678	0.6	57	defghij	Stetson II	0.6	57	cdefghij
DLFPS 321/3678	0.8	64	abcdefg	Stetson II	0.8	68	abc
DLFPS 321/3679	0.4	23	klmn	Supersonic	0.4	28	k
DLFPS 321/3679	0.6	51	ij	Supersonic	0.6	59	bcdefghij
DLFPS 321/3679	0.8	64	abcdef	Supersonic	0.8	62	abcdefghi
GO-AOMK	0.4	25	kl	Thor	0.4	16	lmn
GO-AOMK	0.6	53	hij	Thor	0.6	63	abcdefgh
GO-AOMK	0.8	62	abcdefgh	Thor	0.8	67	abcd
Kingdom	0.4	22	klmn	Thunderstruck	0.4	16	lmn
Kingdom	0.6	63	abcdefgh	Thunderstruck	0.6	53	fghij
Kingdom	0.8	67	abcd	Thunderstruck	0.8	62	abcdefghi
LTP-SYN-A3	0.4	23	klmn	Titanium 2LS	0.4	13	n
LTP-SYN-A3	0.6	58	bcdefghij	Titanium 2LS	0.6	53	hij
LTP-SYN-A3	0.8	67	abcd	Titanium 2LS	0.8	67	abcd
MRSL TF15	0.4	22	klmn				
MRSL TF15	0.6	53	ghij				
MRSL TF15	0.8	59	bcdefghij				

Table 2. Cover of tall fescue plots irrigated at either 40%, 60% or 80% ET replacements on 8/29/2018.

Means followed by the same letter are not significantly different (P=0.05).

40%, 60% or 80%	-		8/29/2018.
Cultivar	ETos	Cover (	%) MSGroup
BAR PP 110358	0.4	18	f
BAR PP 110358	0.6	48	cde
BAR PP 110358	0.8	61	abcde
Babe	0.4	14	f
Babe	0.6	48	cde
Babe	0.8	56	bcde
Barrari	0.4	17	f
Barrari	0.6	65	abc
Barrari	0.8	68	ab
Blue Devil	0.4	24	f
Blue Devil	0.6	56	bcde
Blue Devil	0.8	67	ab
Blue Note	0.4	19	f
Blue Note	0.6	58	bcde
Blue Note	0.8	69	ab
Dauntless	0.4	24	f
Dauntless	0.6	57	bcde
Dauntless	0.8	69	ab
Everest	0.4	21	f
Everest	0.6	57	bcde
Everest	0.8	64	abc
Midnight	0.4	22	f
Midnight	0.6	55	bcde
Midnight	0.8	66	ab
NAI-13-132	0.4	17	f
NAI-13-132	0.6	44	е
NAI-13-132	0.8	61	abcde
NAI-13-14	0.4	21	f
NAI-13-14	0.6	64	abc
NAI-13-14	0.8	67	ab
PST-K11-118	0.4	18	f
PST-K11-118	0.6	58	abcde
PST-K11-118	0.8	70	ab
PST-K13-137	0.4	20	f
PST-K13-137	0.6	61	abcd
PST-K13-137	0.8	65	ab
PST-K13-141	0.4	20	f
PST-K13-141	0.6	67	ab
PST-K13-141	0.8	75	а
PST-K13-143	0.4	14	f
PST-K13-143	0.6	61	abcde
PST-K13-143	0.8	67	ab
PST-K15-169	0.4	17	f
PST-K15-169	0.6	46	de
PST-K15-169	0.8	63	abcd
Means followed			in a column are not

Table 3. Cover of Kentucky bluegrass plots irrigated at either 40%, 60% or 80% ET replacements on 8/29/2018.

Means followed by the same letter in a column are not significantly different (P=0.05).

### Stop #3: Evaluation of Fungicides for Control of Anthracnose and Summer Patch Diseases on Annual Bluegrass Putting Greens

Pawel Petelewicz, Brooke Gomez, Pawel Orlinski, and Jim Baird Department of Botany and Plant Sciences University of California, Riverside, CA 92521

#### **Objectives:**

This study was conducted to evaluate ability of 33 different fungicide treatments to control foliar and basal rot anthracnose (*Colletotrichum cereale*) and summer patch (*Magnaporthe poae*) diseases preventatively on an annual bluegrass (*Poa annua*) maintained as a golf course putting green.

#### Materials and methods:

The study was conducted on mature annual bluegrass (*Poa annua*) turf on a Hanford fine sandy loam amended with sand. Turf was mowed 5 days/wk at 0.125 inches and received 0.125 lbs N/1000 ft<sup>2</sup> in liquid form every 14 days. Fungicide treatments were applied every 14 days beginning on June 6, 2018 (before disease symptoms were present) for a total of 8 applications. Treatments were applied using a CO<sub>2</sub>-powered backpack sprayer equipped with TeeJet 8004VS nozzles calibrated to deliver 2 gallons/1000 ft<sup>2</sup>. Experimental design was a complete randomized block with 5 replications. Plot size was  $4 \times 6$  ft with 1-ft alleys.

Starting from June 17, plots were evaluated every two weeks for visual turf quality (1-9; 9=highest), injury caused with treatments (0-10; 10=highest), turf green color intensity (1-9; 9=highest), anthracnose and summer patch disease cover (0-100%), disease symptoms severity within the area of pathogenic activity (0-10; 10=highest) and disease pressure, which calculation of was based on two previously mentioned parameters and introduced to distinguish severely damaged plots from those showing initial symptoms of disease activity within the comparable area of disease cover.

## <u>Results:</u>

Some severe scalping occurred at the beginning of the trial on plots located in replications no. 1 and no. 4 due to excessive soil moisture, which was the reason to exclude those replications in statistical analysis performed for the purpose of this report.

*Colletotrichum cereale* acervuli were first noticed in the beginning of July, but significant anthracnose pressure in untreated control plots started in a first half of August. Before that, starting on July 17 severe disease pressure (even greater than when compared to control) started showing within all UCR 001 to 003 treatments and escalated until the most recent rating date (data not shown). Addition of Daconil Weatherstik and Medallion SC to the UCR experimental materials reduced disease

symptoms, but there was no significant difference between those treatments and untreated control in terms of disease cover, disease symptoms severity within cover and disease pressure by August 27, 2018 (Table 2).

By the most recent rating event before publication (August 27), the best treatments in terms of lowest disease cover (0-5%) included: Bayer Program No. 1, 2, 3 and 5, Intelligro Program No. 2, Anthracnose Program No. 2, A22758A, Maxtima and Navicon. Next in line (5-15% of disease cover) were: tank-mix of Daconil Action with Appear II and Primo-Maxx, tank-mix of A19188 with Medallion SC and Anthracnose Program No. 3. Also, Anthracnose Program No. 1, Intelligro Program No. 3 and tank-mix of Nivales T with Echo Dyad ETQ did not differ from control in terms of disease cover but significantly decreased severity of symptoms within the disease activity area on the plots and that directly and positively impacted overall disease pressure (Table 2).

Summer Patch was difficult to distinguish in this year's trial, because once both pathogens started to become active disease symptoms were indistinguishable. Starting on August 27, both diseases were evaluated together but until then treatment efficacy against summer patch mirrored that of anthracnose (data not shown).

Bayer Programs No. 1-3 and No. 4 demonstrated significantly higher quality compared to other plots on August 27, mostly due to improvement in color (together with Maxtima). However it should be mentioned that all Bayer Programs together with A22758A showed some slight initial injury, likely caused by DMI fungicides. No other phytotoxicity was noticed throughout the study with treatments containing Primo Maxx at various rates (Table 2).

#### Acknowledgments:

Thanks to BASF, Bayer, Intelligro, NuFarm, Syngenta and Wilbur-Ellis for supporting this research and/or for providing products.

No.	Treatments	Active ingredient(s)	Company	Rate (oz/1000 ft <sup>2</sup> )	Timing	
1	Untreated Control	-	-	-	-	
	Bayer Program No. 1					
	Mirage Stressgard	tebuconazole	Bayer	1.00	^	
	Primo Maxx	trinexapac-ethyl	Syngenta	0.10	A	
	Chipco Signature	aluminium-tris	Bayer	4.00		
	Daconil Weatherstik	chlorothalonil	Syngenta	3.50	В	
	Primo Maxx	trinexapac-ethyl	Syngenta	0.10		
	Mirage Stressgard	tebuconazole	Bayer	1.00		
	Insignia SC	pyraclostrobin	BASF	0.70	С	
	Primo Maxx	trinexapac-ethyl	Syngenta	0.10		
	Chipco Signature	aluminium-tris	Bayer	4.00		
	Daconil Weatherstik	chlorothalonil	Syngenta	3.50	D	
2	Primo Maxx	trinexapac-ethyl	Syngenta	0.10		
	Insignia SC	pyraclostrobin	BASF	0.70		
	Mirage Stressgard	tebuconazole	Bayer	1.00	E	
	Primo Maxx	trinexapac-ethyl	Syngenta	0.10		
	Chipco Signature	aluminium-tris	Bayer	4.00		
	Daconil Weatherstik	chlorothalonil	Syngenta	3.50	F	
	Primo Maxx	trinexapac-ethyl	Syngenta	0.10		
	Mirage Stressgard	tebuconazole	Bayer	1.00		
	Primo Maxx	trinexapac-ethyl	Syngenta	0.10	G	
	Chipco Signature aluminium-tris		Bayer	4.00		
	Daconil Weatherstik	chlorothalonil	Syngenta	3.50	н	
	Primo Maxx	trinexapac-ethyl	Syngenta	0.10		
	Bayer Program No. 2 (cor	ntinued on next page)			1	
	Mirage Stressgard	tebuconazole	Bayer	1.00		
	Primo Maxx	trinexapac-ethyl	Syngenta	0.10	A	
	Signature XTRA Stressgard	aluminium-tris	Bayer	5.30	_	
	Daconil Weatherstik	chlorothalonil	Syngenta	3.50	В	
	Primo Maxx	trinexapac-ethyl	Syngenta	0.10		
	Mirage Stressgard	tebuconazole	Bayer	1.00		
3	Insignia SC	pyraclostrobin	BASF	0.70	С	
	Primo Maxx	trinexapac-ethyl	Syngenta	0.10		
	Signature XTRA Stressgard	aluminium-tris	Bayer	5.30	_	
	Daconil Weatherstik	chlorothalonil	Syngenta	3.50	D	
	Primo Maxx	trinexapac-ethyl	Syngenta	0.10	1	
	Insignia SC	pyraclostrobin	BASF	0.70		
	Mirage Stressgard	tebuconazole	Bayer	1.00	Е	
	Primo Maxx	trinexapac-ethyl	Syngenta	0.10	1	

# Table 1. Treatments tested in the anthracnose and summer patch fungicide trial inRiverside, CA. 2018.

	Bayer Program No. 2 (cor	ntinued from previous page)			
	Signature XTRA Stressgard	aluminium-tris	Bayer	5.30	
	Daconil Weatherstik	chlorothalonil	Syngenta	3.50	F
	Primo Maxx	trinexapac-ethyl	Syngenta	0.10	
3	Mirage Stressgard	tebuconazole	Bayer	1.00	
	Primo Maxx	trinexapac-ethyl	Syngenta	0.10	G
	Signature XTRA Stressgard	aluminium-tris	Bayer	5.30	
	Daconil Weatherstik	chlorothalonil	Syngenta	3.50	H
	Primo Maxx	trinexapac-ethyl	Syngenta	0.10	
	Bayer Program No. 3				
	Mirage Stressgard	tebuconazole	Bayer	1.00	
	Primo Maxx	trinexapac-ethyl	Syngenta	0.10	A
	Chipco Signature	aluminium-tris	Bayer	4.00	
	Daconil Weatherstik	chlorothalonil	Syngenta	3.50	В
	Primo Maxx	trinexapac-ethyl	Syngenta	0.10	1
	Insignia SC	pyraclostrobin	BASF	0.70	
	Affirm WDG	polyoxin D zinc salt	Cleary / NuFarm	1.00	С
	Primo Maxx	trinexapac-ethyl	Syngenta	0.10	
	Chipco Signature	aluminium-tris	Bayer	4.00	
	Daconil Weatherstik	chlorothalonil	Syngenta	3.50	D
4	Primo Maxx	trinexapac-ethyl	Syngenta	0.10	
4	Insignia SC	pyraclostrobin	BASF	0.70	
	Affirm WDG	polyoxin D zinc salt	Cleary / NuFarm	1.00	E
	Primo Maxx	trinexapac-ethyl	Syngenta	0.10	
	Chipco Signature	aluminium-tris	Bayer	4.00	
	Daconil Weatherstik	chlorothalonil	Syngenta	3.50	F
	Primo Maxx	trinexapac-ethyl	Syngenta	0.10	
	Chipco Signature	aluminium-tris	Bayer	4.00	
	Mirage Stressgard	tebuconazole	Bayer	1.00	G
	Primo Maxx	trinexapac-ethyl	Syngenta	0.10	
	Chipco Signature	aluminium-tris	Bayer	4.00	
	Daconil Weatherstik	chlorothalonil	Syngenta	3.50	н
	Primo Maxx	trinexapac-ethyl	Syngenta	0.10	
	Bayer Program No. 4 (cor		,		
	Mirage Stressgard	tebuconazole	Bayer	1.00	A
	Primo Maxx	trinexapac-ethyl	Syngenta	0.10	
	Chipco Signature	aluminium-tris	Bayer	4.00	
5	Daconil Weatherstik	chlorothalonil	Syngenta	3.50	В
	Primo Maxx	trinexapac-ethyl	Syngenta	0.10	
	Insignia SC	pyraclostrobin	BASF	0.70	
	Exteris Stressgard	fluopyram, trifloxystrobin	Bayer	4.00	С
	Primo Maxx	trinexapac-ethyl	Syngenta	0.10	

	Bayer Program No. 4 (cor	ntinued from previous page)			
	Chipco Signature	aluminium-tris	Bayer	4.00	
	Daconil Weatherstik	chlorothalonil	Syngenta	3.50	D
	Primo Maxx	trinexapac-ethyl	Syngenta	0.10	
	Insignia SC	pyraclostrobin	BASF	0.70	
	Exteris Stressgard	fluopyram, trifloxystrobin	Bayer	4.00	E
	Primo Maxx	trinexapac-ethyl	Syngenta	0.10	
-	Chipco Signature	aluminium-tris	Bayer	4.00	
5	Daconil Weatherstik	chlorothalonil	Syngenta	3.50	F
	Primo Maxx	trinexapac-ethyl	Syngenta	0.10	
	Chipco Signature	aluminium-tris	Bayer	4.00	
	Mirage Stressgard	tebuconazole	Bayer	1.00	G
	Primo Maxx	trinexapac-ethyl	Syngenta	0.10	
	Chipco Signature	aluminium-tris	Bayer	4.00	
	Daconil Weatherstik	chlorothalonil	Syngenta	3.50	н
	Primo Maxx	trinexapac-ethyl	Syngenta	0.10	1
	Bayer Program No. 5	· · ·			
	Mirage Stressgard	tebuconazole	Bayer	1.00	
	Chipco Signature	aluminium-tris	Bayer	4.00	А
	Primo Maxx	trinexapac-ethyl	Syngenta	0.10	
	Chipco Signature	aluminium-tris	Bayer	4.00	
	Daconil Weatherstik	chlorothalonil	Syngenta	3.50	В
	Primo Maxx	trinexapac-ethyl	Syngenta	0.10	
	Insignia SC	pyraclostrobin	BASF	0.70	
	Mirage Stressgard	tebuconazole	Bayer	1.00	С
	Primo Maxx	trinexapac-ethyl	Syngenta	0.10	
	Chipco Signature	aluminium-tris	Bayer	4.00	
	Daconil Weatherstik	chlorothalonil	Syngenta	3.50	D
6	Primo Maxx	trinexapac-ethyl	Syngenta	0.10	
	Insignia SC	pyraclostrobin	BASF	0.70	
	Mirage Stressgard	tebuconazole	Bayer	1.00	E
	Primo Maxx	trinexapac-ethyl	Syngenta	0.10	
	Chipco Signature	aluminium-tris	Bayer	4.00	
	Daconil Weatherstik	chlorothalonil	Syngenta	3.50	F
	Primo Maxx	trinexapac-ethyl	Syngenta	0.10	
	Mirage Stressgard	tebuconazole	Bayer	1.00	
	Chipco Signature	aluminium-tris	Bayer	4.00	G
	Primo Maxx	trinexapac-ethyl	Syngenta	0.10	1
	Chipco Signature	aluminium-tris	Bayer	4.00	
	Daconil Weatherstik	chlorothalonil	Syngenta	3.50	н
	Primo Maxx	trinexapac-ethyl	Syngenta	0.10	1
7	UCR 001	classified	-	-	A-H
8	UCR 001	classified	-	-	A-H
9	UCR 002	classified	-	-	A-H
10	UCR 002	classified	-	-	A-H
11	UCR 003	classified	-	-	A-H
			+		

	Daconil Weatherstik	chlorothalonil	Syngenta	3.60	
13	Medallion SC	fludioxonil	Syngenta	1.00	A-H
	UCR 001	classified	-	-	
	Daconil Weatherstik	chlorothalonil	Syngenta	3.60	
14	Medallion SC	fludioxonil	Syngenta	1.00	A-H
	UCR 001	classified	-	-	
	Daconil Weatherstik	chlorothalonil	Syngenta	3.60	
15	Medallion SC	fludioxonil	Syngenta	1.00	A-H
	UCR 002	classified	-	-	
	Daconil Weatherstik	chlorothalonil	Syngenta	3.60	
16	Medallion SC	fludioxonil	Syngenta	1.00	A-H
	UCR 002	classified	-	-	
	Daconil Weatherstik	chlorothalonil	Syngenta	3.60	
17	Medallion SC	fludioxonil	Syngenta	1.00	A-H
	UCR 003	classified	-	-	
	Daconil Weatherstik	chlorothalonil	Syngenta	3.60	
18	Medallion SC	fludioxonil	Syngenta	1.00	A-H
	UCR 003	classified	-	-	
10	Daconil Weatherstik	chlorothalonil	Syngenta	3.60	
19	Medallion SC	fludioxonil	Syngenta	1.00	A-H
	Intelligro Program No. 1 (	continued on next page)	· · · ·		
	LINK Quality Plus	NPK 5-20-20	Wilbur-Ellis	4.00	
	CIVITAS TURF DEFENSE Pre-M1xed	mineral oil	Intelligro	8.50	А
	Banner Maxx II	propiconazole	Syngenta	1.00	
	Medallion SC	fludioxonil	Syngenta	1.00	
	LINK Quality Plus	NPK 5-20-20	Wilbur-Ellis	4.00	
	CIVITAS TURF DEFENSE Pre-M1xed	mineral oil	Intelligro	8.50	– В
	Alude	mono- and dibasic sodium, potassium, and ammonium phosphites	NuFarm	5.50	
20	CIVITAS TURF DEFENSE Pre-M1xed	mineral oil	Intelligro	8.50	С
	Velista	penthiopyrad	Syngenta	0.30	
	Alude	mono- and dibasic sodium, potassium, and ammonium phosphites	NuFarm	5.50	
	CIVITAS TURF DEFENSE Pre-M1xed	mineral oil	Intelligro	8.50	D
	Heritage	azoxystrobin	Syngenta	0.20	
	CIVITAS TURF DEFENSE Pre-M1xed	mineral oil	Intelligro	8.50	
	Affirm WDG	polyoxin D zinc salt	Cleary / NuFarm	0.88	E
	Alude	mono- and dibasic sodium, potassium, and ammonium phosphites	NuFarm	5.50	

	Intelligro Program No. 1 (	continued from previous page)			
	Alude	mono- and dibasic sodium, potassium, and ammonium phosphites	NuFarm	5.50	
	CIVITAS TURF DEFENSE Pre-M1xed	mineral oil	Intelligro	8.50	F
	Medallion SC	fludioxonil	Syngenta	1.00	
20	Alude	mono- and dibasic sodium, potassium, and ammonium phosphites	NuFarm	5.50	
	CIVITAS TURF DEFENSE Pre-M1xed	mineral oil	Intelligro	8.50	G
	Velista	penthiopyrad	Syngenta	0.30	
	Alude	mono- and dibasic sodium, potassium, and ammonium phosphites	NuFarm	5.50	
	CIVITAS TURF DEFENSE Pre-M1xed	mineral oil	Intelligro	8.50	Н
	Insignia SC	pyraclostrobin	BASF	0.50	
		Intelligro Program No	. 2		-
	LINK Quality Plus	NPK 5-20-20	Wilbur-Ellis	4.00	٨
	Banner Maxx II	propiconazole	Syngenta	1.00	- A
	Medallion SC	fludioxonil	Syngenta	1.00	в
	LINK Quality Plus	NPK 5-20-20	Wilbur-Ellis	4.00	B
	Alude	mono- and dibasic sodium, potassium, and ammonium phosphites	NuFarm	5.50	С
	Velista	penthiopyrad	Syngenta	0.30	-
	Alude	mono- and dibasic sodium, potassium, and ammonium phosphites	NuFarm	5.50	D
	Heritage	azoxystrobin	Syngenta	0.20	
21	Affirm WDG	polyoxin D zinc salt	Cleary / NuFarm	0.88	
	Alude	mono- and dibasic sodium, potassium, and ammonium phosphites	NuFarm	5.50	E
	Alude	mono- and dibasic sodium, potassium, and ammonium phosphites	NuFarm	5.50	F
	Medallion SC	fludioxonil	Syngenta	1.00	
	Alude	mono- and dibasic sodium, potassium, and ammonium phosphites	NuFarm	5.50	G
	Velista	penthiopyrad	Syngenta	0.30	
	Alude	mono- and dibasic sodium, potassium, and ammonium phosphites	NuFarm	5.50	Н
	Insignia SC	pyraclostrobin	BASF	0.50	]
	Intelligro Program No. 3 (	continued on next page)	·		-
00	LINK Quality Plus	NPK 5-20-20	Wilbur-Ellis	4.00	
22	-	chlorothalonil	Syngenta	3.20	А
	Daconil Ultrex	Chiorothalorni	Oyngonia	0.20	~ ~

	Intelligro Program No. 3 (	continued from previous page)			
	Medallion SC	fludioxonil	Syngenta	1.00	
	LINK Quality Plus	NPK 5-20-20	Wilbur-Ellis	4.00	В
	Daconil Ultrex	chlorothalonil	Syngenta	3.20	
		mono- and dibasic sodium,			
	Alude	potassium, and ammonium phosphites	NuFarm	5.50	6
	Daconil Ultrex	chlorothalonil	Syngenta	3.20	C
	Velista	penthiopyrad	Syngenta	0.30	
	Alude	mono- and dibasic sodium, potassium, and ammonium phosphites	NuFarm	5.50	D
	Daconil Ultrex	chlorothalonil	Syngenta	3.20	2
	Heritage	azoxystrobin	Syngenta	0.20	
	Daconil Ultrex	chlorothalonil	Syngenta	3.20	
22	Affirm WDG	polyoxin D zinc salt	Cleary / NuFarm	0.88	E
~~~	Alude	mono- and dibasic sodium, potassium, and ammonium phosphites	NuFarm	5.50	E
	Alude	mono- and dibasic sodium, potassium, and ammonium phosphites	NuFarm	5.50	F
	Daconil Ultrex	chlorothalonil	Syngenta	3.20	
	Medallion SC	fludioxonil	Syngenta	1.00	
	Alude	mono- and dibasic sodium, potassium, and ammonium phosphites	NuFarm	5.50	G
	Daconil Ultrex	chlorothalonil	Syngenta	3.20	
	Velista	penthiopyrad	Syngenta	0.30	
	Alude	mono- and dibasic sodium, potassium, and ammonium phosphites	NuFarm	5.50	T
	Daconil Ultrex	chlorothalonil	Syngenta	3.20	
	Insignia SC	pyraclostrobin	BASF	0.50	
00	Nivales T	fludioxonil	Sipcam Agro	1.00	
23	Echo Dyad ETQ	chlorothalonil	Sipcam Agro	4.90	A-H
	Anthracnose Program No	. 1			•
	Heritage Action	azoxystrobin, acibenzolar-S-methyl	Syngenta	0.40	ACEG
24	Primo Maxx	trinexapac-ethyl	Syngenta	0.10	
	Daconil Action	chlorothalonil, acibenzolar-S-methyl	Syngenta	3.50	BDFH
	Primo Maxx	trinexapac-ethyl	Syngenta	0.10	
	Anthracnose Program No		1		
	Secure Action	fluazinam, acibenzolar-S-methyl	Syngenta	0.50	
	Appear II	potassium phosphite	Syngenta	6.00	ACEG
25	Primo Maxx	trinexapac-ethyl	Syngenta	0.10	
	Daconil Action	chlorothalonil, acibenzolar-S-methyl	Syngenta	3.50	
	Secure Action	fluazinam, acibenzolar-S-methyl	Syngenta	0.50	BDFH
	Primo Maxx	trinexapac-ethyl	Syngenta	0.10	

	Daconil Action	chlorothalonil, acibenzolar-S-methyl	Syngenta	3.50	
26	Appear II	potassium phosphite	Syngenta	6.00	A-H
	Primo Maxx	trinexapac-ethyl	Syngenta	0.10	
27	A22758A	classified	-	1.30	A-H
28	A19188	classified	-	1.00	A-H
28	Medallion SC	fludioxonil	Syngenta	1.00	А-П
	Anthracnose Program No	. 3			
	Velista	penthiopyrad	Syngenta	0.50	
	Primo Maxx	trinexapac-ethyl	Syngenta	0.10	ADG
29	Daconil Action	chlorothalonil, acibenzolar-S- methyl	Syngenta	3.50	BEH
	Primo Maxx	trinexapac-ethyl	Syngenta	0.10	
	Heritage Action	azoxystrobin, acibenzolar-S- methyl	Syngenta	0.40	CF
	Primo Maxx	trinexapac-ethyl	Syngenta	0.10	
30	A15457	classified	-	0.24	A-H
30	Medallion SC	fludioxonil	Syngenta	1.00	А-П
31	Maxtima	mefentrifuconazole	BASF	0.80	A-H
32	Navicon	mefentrifuconazole, pyraclostrobin	BASF	0.85	A-H
33	Velista	penthiopyrad	Syngenta	0.30	A-H

Application codes (timing):

- A 06/06/2018
- B-06/20/2018
- C-07/06/2018
- D-07/18/2018
- E-08/02/2018
- F 08/15/2018
- G 08/30/2018
- H 09/12/2018

	121	Trt 21		221	Trt 22	321	Trt 25	421	Trt 18	521	Trt 11	621	Trt 4	721	Trt 8	821	Trt 18
			•												5		
	120	) Trt 20		220	FTrt 23	320	Trt 29	420	5 Trt 32	520	Trt 29	620	E Trt 10	720	Ц Ц	820	Trt 15
	119	Trt 19		219	Trt 24	319	Trt 6	419	Trt 26	519	Trt 15	619	Trt 32	719	Trt 27	819	Trt 14
×↓	118	Trt 18		218	Trt 25	318	Trt 11	418	Trt 27	518	Trt 9	618	Trt 26	718	Trt 21		$\langle$
(12 G 4) ↑N	117	Trt 17		217	Trt 26	317	Trt 31	417	Trt 3	517	Trt 20	617	Trt 27	717	Trt 6		$\langle$
5	116	Trt 16		216	Trt 27	316	Trt 16	416	Trt 9	516	Trt 13	616	Trt 16	716	Trt 30		$\langle$
olan	115	Trt 15		215	Trt 28	315	Trt 24	415	Trt 30	515	Trt 17	615	Trt 1	715	Trt 33	815	Trt 19
I Plot	114	Trt 14		214	Trt 29	314	Trt 21	414	Trt 29	514	Trt 26	614	Trt 6	714	Trt 24	814	Trt 22
de Tria	113	Trt 13		213	Trt 30	313	Trt 9	413	Trt 25	513	Trt 2	613	Trt 12	713	Trt 4	813	Trt 25
ungici	112	Trt 12		212	Trt 31	312	Trt 1	412	Trt 20	512	Trt 22	612	Trt 19	712	Trt 20	812	Trt 26
atch F	111	Trt 11		211	Trt 32	311	Trt 27	411	Trt 31	511	Trt 10	611	Trt 33	711	Trt 16	811	Trt 1
mmer F	110	Тrt 10		210	Trt 33	310	Trt 19	410	Trt 24	510	Trt 5	610	Trt 3	710	Trt 13	810	Trt 29
Anthracnose/Summer Patch Fungicide Trial Plot Plan	109	Trt 9		209	Trt 12	309	Trt 30	409	Trt 12	509	Trt 19	609	Trt 14	709	Trt 32	809	Trt 17
thracno	108	Trt 8		208	Trt 15	308	Trt 8	408	Trt 16	208	Trt 28	608	Trt 21	708	Trt 9	808	Trt 2
Ant	107	Trt 7		207	Trt 4	307	Trt 10	407	Trt 8	507	Trt 4	607	Trt 5	707	Trt 12	807	Trt 7
	106	Trt 6		206	Trt 20	306	Trt 33	406	Trt 13	506	Trt 33	606	Trt 7	706	Trt 23	806	Trt 28
	105	Trt 5		205	Trt 7	305	Trt 23	405	Trt 6	202	Trt 32	605	Trt 30	705	Trt 17	805	Trt 3
	104	Trt 4		204	Trt 2	304	Trt 3	404	Trt 15	504	Trt 1	604	Trt 2	704	Trt 18	804	Trt 31
	103	Trt 3		203	Trt 14	303	Trt 28	403	Trt 11	503	Trt 14	603	Trt 8	703	Trt 28	803	Trt 23
	102	Trt 2		202	Trt 5	302	Trt 22	402	Trt 7	502	Trt 23	602	Trt 25	702	Trt 22	802	Trt 11
	101	Trt 1		201	Trt 17	301	Trt 13	401	Trt 21	501	Trt 18	601	Trt 24	701	Trt 31	801	Trt 10

and	and on turfgrass injury (0-10, 10=highest) on July 3 evaluated on annual bluegrass turf. Riverside, CA, 2018.	bluegrass	turf. Rivers	ide, CA, 20	,		
No.	Treatment	Visual Quality	Disease cover	Disease severity	Disease pressure	Color	Turfgrass injury
~	Untreated Control	2.7 H-K*	48 A-D*	7.7 A-C*	3.7 A-E*	3.3 K-N*	0.7 B-D*
2	Bayer Program No. 1	8.3 A	2 G	0.3 K	0.0 J	8.3 AB	0.7 B-D
ო	Bayer Program No. 2	8.0 AB	() 0	0.0 K	0.0 J	7.7 A-D	0.7 B-D
4	Bayer Program No. 3	7.7 AB	ტ 0	0.0 K	0.0 J	8.0 A-C	1.0 A-C
5	Bayer Program No. 4	6.3 B-D	15 E-G	2.0 H-K	С-Н 6.0	6.7 A-G	1.0 A-C
9	Bayer Program No. 5	8.0 AB	<u>ე</u> 0	0.0 K	0.0 J	8.7 A	1.7 A
7	UCR 001	3.0 G-K	38 A-F	8.7 AB	3.4 A-F	3.7 J-N	0.0 D
ω	UCR 001	2.3 I-K	62 A	8.3 AB	5.1 AB	3.3 K-N	0.0 D
ი	UCR 002	2.0 JK	53 AB	8.3 AB	4.4 A-C	2.7 MN	0.0 D
10	UCR 002	3.0 G-K	52 A-C	8.7 AB	4.4 A-C	3.0 L-N	0.0 D
-	UCR 003	3.0 G-K	45 A-D	8.3 AB	3.8 A-D	3.7 J-N	0.0 D
12		1.7 K	60 A	9.0 A	5.4 A	2.0 N	0.0 D
13	Daconil Weatherstik (3.6 oz/M) + Medallion SC (1.0 oz/M) + UCR 001	3.7 F-J	40 A-E	6.0 A-F	2.3 D-H	3.7 J-N	0.0 D
14	Daconil Weatherstik (3.6 oz/M) + Medallion SC (1.0 oz/M) + UCR 001	3.0 G-K	38 A-F	5.7 B-G	2.3 D-I	4.0 I-N	0.0 D
15	Daconil Weatherstik (3.6 oz/M) + Medallion SC (1.0 oz/M) + UCR 002	4.7 D-G	26 B-G	4.7 C-H	1.5 F-J	5.3 E-K	0.0 D
16	I SC (1.0 oz/M) + UCR	3.0 G-K	38 A-F	7.3 A-D	3.2 B-G	3.7 J-N	0.0 D
17	SC (1.0 oz/M) + UCR	3.7 F-J	46 A-D	4.7 C-H	2.2 D-I	3.7 J-N	0.3 CD
18	oz/M) + Medallion SC	4.7 D-G	28 B-G	6.7 A-E	1.9 D-J	4.7 G-M	0.0 D
19	6 oz/M) + Medallion	3.0 G-K	46 A-D	6.7 A-E	3.0 C-G	3.7 J-N	0.0 D
20	Intelligro Program No. 1	5.0 D-F	20 D-G	4.7 C-H	0.8 H-J	5.0 F-L	0.0 D
21	Intelligro Program No. 2	6.3 B-D	4 Q	4.0 E-I	0.3 IJ	6.3 B-H	0.0 D
22	Intelligro Program No. 3	4.3 E-H	28 B-G	4.3 D-l	1.7 E-J	4.3 H-M	0.0 D
23	Nivales T (1.0 oz/M) + Echo Dyad ETQ (4.9 oz/M)	4.7 D-G	23 C-G	2.7 G-K	0.6 H-J	5.0 F-L	0.0 D
24	Anthracnose Program No. 1	4.3 E-H	27 B-G	2.7 G-K	1.6 F-J	4.7 G-M	1.0 A-C
25	Anthracnose Program No. 2	5.3 C-F	5 G	1.7 H-K	0.1 J	6.0 C-I	0.3 CD
26	Daconil Action (3.5 oz/M) + Appear II (6.0 oz/M) + Primo Maxx (0.1 oz/M)	5.7 C-E		2.3 H-K	0.5 H-J	5.7 D-J	1.0 A-C
27		5.7 C-E	2 G	0.7 JK	0.0 J	6.3 B-H	1.3 AB
28	A19188 (1.0 oz/M) + Medallion SC (1.0 oz/M)	5.3 C-F	15 E-G	2.0 H-K	0.5 H-J	5.3 E-K	0.3 CD
29	Anthracnose Program No. 3	7.0 A-C	12 E-G	1.7 H-K	0.6 H-J	7.3 A-E	0.3 CD
30	A15457 (0.24 oz/M) + Medallion SC (1.0 oz/M)	4.0 E-I	48 A-D	3.7 E-J	1.9 D-J	4.3 H-M	0.0 D
31	Maxtima (0.8 oz/M)	6.3 B-D		0.7 JK	0.1 J	6.7 A-G	0.0 D
32	Navicon (0.85 oz/M)	5.3 C-F	2 0	1.3 I-K		7.0 A-F	0.0 D
33	Velista (0.3 oz/M)	3.7 F-J	38 A-F	3.0 F-K	1.2 G-J	3.3 K-N	0.0 D
*Me	*Means followed by the same letter in a column are not significantly different (P=0.05).						

Table 2. Effect of treatments on turfgrass visual quality (1-9; 9=highest), overall disease cover (0-100%), disease symptoms severity

### Stop #4a: Evaluation of Fertilizer Products and Formulations on Bermudagrass Turf

Pawel Petelewicz, Brooke Gomez, Pawel Orlinski, and Jim Baird Department of Botany and Plant Sciences University of California, Riverside, CA 92521

### **Objectives:**

This study was conducted to evaluate granular and liquid formulations of products from Anuvia Plant Nutrients alone or in combination with industry standards for longevity and quality on bermudagrass turf maintained as a golf course fairway or athletic field.

#### Materials and methods:

The study was conducted on mature 'GN-1' hybrid bermudagrass turf on a Hanford fine sandy loam. Turf was mowed 3 days/wk at 0.5 inches and received no fertilizer in 2018 before the study began. Fertilizer treatments were initiated on May 23, 2018. Granular treatments were applied 4 times in 6-wk intervals, twice in 8-wk intervals or once at the beginning of the study and then after 4 weeks, followed by liquid formulations. Liquid treatments were sprayed every 2 wks for a total of 12 applications using a  $CO_2$ -powered backpack sprayer with TeeJet 8003VS nozzles calibrated to deliver 2 gallons/1000 ft<sup>2</sup>. Experimental design was a randomized block with 4 replications. Plot size was 6×10 ft with 1-ft alleys.

Plots were evaluated biweekly for visual turf quality (1-9; 9=highest) and visual color estimation (1-9; 9=highest) starting from May 23, 2018. NDVI measurements and photos for Digital Image Analysis were also taken at each rating date.

## <u>Results:</u>

Statistical analysis showed no significant differences among treatments in terms of visual quality except on July 3, 2018, when plots treated with Replenish demonstrated lower quality in comparison to other treatments, and on August 13, 2018, when plots treated with Polyon 43 Mini alone showed lower quality than plots treated with a combination of this fertilizer and GreenTRX. Overall decrease in turf quality on August 13 was due to verticutting performed in the week preceding this rating event. Fertilizer application on August 15 expedited recovery from verticutting injury that was demonstrated on August 30, 2018, although no significant differences among treatments were found on this date. Also, even though no significant differences were shown among treatments on July 16, 2018, overall visual quality at this date was the highest before the verticutting was performed, as well as in general by the date of this publication.

Statistically significant differences in color among treatments were also found on July 3, when Replenish showed the lowest green color intensity of all treatments. On the

other hand, both Polyon treatments showed higher color intensity in comparison to treatments with GreenTRX product. On July 16, rapid green up was demonstrated by treatments applied on July 5 and included GreenTRX alone, Replenish and first application of liquid fertilizer formulations. Similar to visual quality, green color intensity values also decreased after verticutting on the August 13 rating date followed by recovery on August 30. On this date highest color intensity values were demonstrated by all treatments containing GreenTRX and Polyon 43 Mini, significantly higher in comparison to all of the remaining treatments. In addition LF180607CONT showed the lowest green color intensity on this date.

NDVI ratings taken on June 19 reflect the increase of plant vigor since May 23, 2018 as well color ratings taken on the same day (data not shown), showing that Polyon 43 Mini treatment alone and mixed with GreenTRX resulted in significantly higher color than GreenTRX alone or UMAXX 46-0-0. No significant differences in NDVI were shown among treatments after verticutting, which confirms that injury was similar to all plots throughout the study. On August 30, recovery rate was higher from granular treatments containing blends of GreenTRX fertilizer with Signature and/or Polyon 43 Mini in comparison to all liquid formulations.

#### Acknowledgments:

Thanks to Anuvia Plant Nutrients and Sierra Pacific Turf Supply for supporting this research and for providing products.

No.	Treatment	Analysis	Company	Rate (lb N/M)	Total applications (frequency)	Timing*
1	100% GreenTRX	16-1-2-17S-3Fe	Anuvia	1	4 (6 wks)	ADGJ
2	100% Polyon 43 Mini	43-0-0	Harrell's	2	2 (8 wks)	AG
3*	50% GreenTRX <sup>**</sup> 50% Polyon 43 Mini <sup>**</sup>	16-1-2-17S-3Fe 43-0-0	Anuvia Harrell's	2	2 (8 wks)	AG
<b>4</b> *	50% GreenTRX <sup>**</sup> 50% Signature <sup>**</sup>	16-1-2-17S-3Fe 39-0-0	Anuvia Loveland	2	2 (8 wks)	AG
5	100% Replenish	10-2-5	EarthWorks	1	4 (6 wks)	ADGJ
6	100% GreenTRX 100% LF180607A	16-1-2-17S-3Fe 12-0-12	Anuvia Anuvia	1 0.25	1 (initial only) 12 (2 wks)	A C-N
7	100% GreenTRX 100% LF180607CONT	16-1-2-17S-3Fe 12-0-12	Anuvia Anuvia	1 0.25	1 (initial only) 12 (2 wks)	A C-N
8	100% UMAXX 46-0-0*** 100% UMAXX 46-0-0****	46-0-0 46-0-0	Simplot Simplot	1 0.25	1 (initial only) 12 (2 wks)	A C-N

#### Table 1. Fertilizer treatments applied in study. Riverside, CA, 2018.

\*\* Fertilizer granules of both products blended together before application of Treatments 3 and 4.

\*\*\* Granular formulation of UMAXX used for initial application only

\*\*\*\* Liquid formulation of UMAXX used for following applications

#### \*Timing

- A 5/23/2018
- в -
- C 6/22/2018
- D 7/5/2018
- E 7/17/2018
- F 8/1/2018
- G 8/15/2018
- H 8/29/2018
- I 9/12/2018
- J 9/25/2018
- K 10/9/2018
- L 10/23/2018
- M 11/6/2018
- N 11/20/2018

#### **Fertility Trial Plot Plan**

(12 G 1 W) →N

108	107	106	105	104	103	102	101
Trt 8	Trt 7	Trt 6	Trt 5	Trt 4	Trt 3	Trt 2	Trt 1
208	207	206	205	204	203	202	201
Trt 6	Trt 2	Trt 5	Trt 8	Trt 1	Trt 7	Trt 4	Trt 3
308	307	306	305	304	303	302	301
Trt 7	Trt 3	Trt 1	Trt 4	Trt 6	Trt 8	Trt 2	Trt 5
408	407	406	405	404	403	402	401
Trt 1	Trt 5	Trt 8	Trt 2	Trt 7	Trt 4	Trt 3	Trt 6

#### Table 2. Effect of fertilizers on visual turf quality (1-9; 9=highest) and visual color (1-9; 9=highest) of bermudagrass. Riverside, CA, 2018.

No.	Treatment	Visual Quality							
INO.	Treatment	07/03	07/16	08/13	08/30				
1	100% GreenTRX	5.8 AB*	7.8**	3.3 AB*	7.3**				
2	100% Polyon 43 Mini	6.5 A	7.0	2.3 C	7.0				
3	50% GreenTRX + 50% Polyon 43 Mini	6.5 A	7.3	3.5 AB	7.5				
4	50% GreenTRX + 50% Signature	6.0 AB	7.3	3.0 BC	7.8				
5	100% Replenish	4.5 C	7.5	4.0 A	6.5				
6	100% GreenTRX + 100% LF180607A	5.8 AB	7.8	2.8 BC	6.0				
7	100% GreenTRX + 100% LF180607CONT	5.5 B	7.5	3.0 BC	5.8				
8	100% UMAXX 46-0-0 + 100% UMAXX 46-0-0	5.5 B	7.5	3.5 AB	6.3				
No	Treatment		Co	olor					
No.	Treatment	07/03	07/16	08/13	08/30				
1	100% GreenTRX	6.0 BC*	8.8 A*	4.0**	8.3 A*				
2	100% Polyon 43 Mini	7.0 AB	6.8 C	2.5	8.3 A				
3	50% GreenTRX + 50% Polyon 43 Mini	7.5 A	7.5 BC	3.3	8.8 A				
4	50% GreenTRX + 50% Signature	6.5 ABC	7.3 BC	3.5	8.5 A				
5	100% Replenish	4.3 D	8.0 AB	4.8	7.0 B				
6	100% GreenTRX + 100% LF180607A	5.5 C	7.8 B	3.8	6.8 B				
7	100% GreenTRX + 100% LF180607CONT	5.8 C	7.8 B	4.0	5.5 C				
8	100% UMAXX 46-0-0 + 100% UMAXX 46-0-0	5.5 C	7.8 B	3.5	6.5 B				

\*Means followed by the same letter in a column are not significantly different (P=0.05) \*\*Means not followed by any letter in a column are not significantly different (P=0.05)

No	Treatment		ND	IVI	
No.	Treatment	05/23	06/19	08/13	08/30
1	100% GreenTRX	0.49**	0.68 C*	0.30**	0.71 ABC*
2	100% Polyon 43 Mini	0.48	0.74 A	0.28	0.70 BC
3	50% GreenTRX + 50% Polyon 43 Mini	0.49	0.73 A	0.30	0.74 A
4	50% GreenTRX + 50% Signature	0.49	0.72 AB	0.28	0.74 A
5	100% Replenish	0.49	0.68 C	0.31	0.72 AB
6	100% GreenTRX + 100% LF180607A	0.47	0.69 BC	0.32	0.69 BC
7	100% GreenTRX + 100% LF180607CONT	0.48	0.67 C	0.29	0.68 BC
8	100% UMAXX 46-0-0 + 100% UMAXX 46-0-0	0.45	0.69 BC	0.29	0.68 C

#### Table 2. Effect of fertilizers on NDVI of bermudagrass. Riverside, CA, 2018.

\*Means followed by the same letter in a column are not significantly different (P=0.05) \*\*Means not followed by any letter in a column are not significantly different (P=0.05)

#### Stop #4b: Manuscript (Pinoxaden) – A New Postemergence Grass Herbicide for Warm-Season Turf

Pawel Petelewicz and Jim Baird Department of Botany and Plant Sciences University of California, Riverside

#### **Background and Objectives:**

Manuscript (pinoxaden) is a new herbicide from Syngenta that was Federally registered in August 2018. California registration is expected in 2019. Pinoxaden is a Group 1 Herbicide, ACCase inhibitor. Specifically, it represents a new class of ACCase inhibitors called "DENs" (vs. "FOPs" and "DIMs"). The first Manuscript label includes use on bermudagrass, zoysiagrass, and St. Augustinegrass sod for postemergence control of crabgrass, broadleaf signalgrass, bull and thin paspalum, ryegrass, and carpetgrass. Typical rate is 19.6 oz/A broadcast or 9.6 oz/10,000 ft<sup>2</sup> or less for spot treatments. The objectives of this research were to evaluate efficacy of Manuscript applied once or twice as broadcast or spot treatments for postemergence control of smooth crabgrass at early and late tillering stages. Drive XLR8 (quinclorac) herbicide was compared as an industry standard.

#### Materials and Methods:

The study was conducted from June to September 2018 on mature 'GN-1' hybrid bermudagrass turf mowed 3 days/wk at 0.5 inches. Soil was a Hanford fine sandy loam. Turf received no fertilizer in 2018 until August (0.5 lb N/M). Herbicide treatments (Table 1) were applied using a  $CO_2$ -powered backpack sprayer with TeeJet 8002VS nozzles calibrated to deliver 1 gal/1000 ft<sup>2</sup> for broadcast applications and TeeJet 8003VS nozzles calibrated to deliver 2 gal/1000 ft<sup>2</sup> for spray-to-wet applications. Experimental design was a randomized block with 5 replications. Plot size was 4 ft x 6 ft with 2-ft alleys. Plots were evaluated for turf injury and smooth crabgrass cover beginning at the time of initial herbicide application.

#### Results:

Crabgrass control data are presented in Table 2. Although most of the crabgrass was treated at either 2-3 or 5-7 tiller stages, some plants were even more mature at each application timing, thus representing a late or worse case scenario for postemergence control of this species. Two applications of Manuscript were best on younger crabgrass compared to a single application of this herbicide or Drive XLR8. On more mature crabgrass, two applications of Manuscript spray-to-wet were most effective compared to one application or even two broadcast applications. Furthermore, two spray-to-wet applications of Drive XLR8 were ineffective on the older crabgrass populations. Bermudagrass injury from herbicide treatments was negligible throughout the study (data not shown). In summary, Manuscript provided very good selective control of smooth crabgrass in bermudagrass turf. Optimal control would be expected when

applications are made to more juvenile crabgrass prior to tillering. However, when later timing is unavoidable, it is best to use higher spray volumes containing Manuscript for more effective control.

#### **Acknowledgments**

Thanks to Syngenta for supporting this research.

aval	arabaraga study 2018 Pivarsida CA											
	crabgrass study. 2018. Riverside, CA.											
Trt	Product(s)	Rate	Timing	Crabgrass Stage	Application							
1	Untreated											
2	Manuscript	41.8 oz/A	А	2-3 tiller	Broadcast							
2	NIS	0.5% v/v	А	2-3 tiller	Broadcast							
3	Manuscript	41.8 oz/A	AB	2-3 tiller + 14 DAA	Broadcast							
3	NIS	0.5% v/v	AB	2-3 tiller + 14 DAA	Broadcast							
4	Drive XLR8	64 oz/A	А	2-3 tiller	Broadcast							
4	MSO	0.5% v/v	А	2-3 tiller	Broadcast							
5	Manuscript	41.8 oz/A	С	5-7 tiller	Broadcast							
5	NIS	0.5% v/v	С	5-7 tiller	Broadcast							
6	Manuscript	41.8 oz/A	CE	5-7 tiller + 14 DAC	Broadcast							
6	NIS	0.5% v/v	CE	5-7 tiller + 14 DAC	Broadcast							
7	Manuscript	9.6 oz/10 gal	D	5-7 tiller	Spray-to-wet							
7	NIS	0.5% v/v	D	5-7 tiller	Spray-to-wet							
8	Manuscript	9.6 oz/10 gal	DF	5-7 tiller + 14 DAD	Spray-to-wet							
8	NIS	0.5% v/v	DF	5-7 tiller + 14 DAD	Spray-to-wet							
9	Drive XLR8	7.5 oz/10 gal	DF	5-7 tiller + 14 DAD	Spray-to-wet							

DF

5-7 tiller + 14 DAD

Spray-to-wet

Table 1. Treatments and application information in the postemergence

DA = Days after Timing (A, C, or D).

0.5% v/v

A = 6/10/18

MSO

9

- B = 6/24/18
- C = 7/9/18
- D = 7/9/18
- E = 7/24/18
- F = 7/24/18

GIUD											
Trt	Product(s)	Timing	Application	6/24/18	7/24/18	8/28/18					
1	Untreated			0 c	0 e	0 d					
2	Manuscript	А	Broadcast	67 a	50 b	19 cd					
2	NIS	А	Broadcast								
3	Manuscript	AB	Broadcast	66 a	82 a	74 a					
3	NIS	AB	Broadcast								
4	Drive XLR8	А	Broadcast	22 b	0 e	0 d					
4	MSO	А	Broadcast								
5	Manuscript	С	Broadcast	0 c	10 de	0 d					
5	NIS	С	Broadcast								
6	Manuscript	CE	Broadcast	0 c	25 cd	28 bc					
6	NIS	CE	Broadcast								
7	Manuscript	D	Spray-to-wet	0 c	41 bc	42 b					
7	NIS	D	Spray-to-wet								
8	Manuscript	DF	Spray-to-wet	0 c	47 bc	87 a					
8	NIS	DF	Spray-to-wet								
9	Drive XLR8	DF	Spray-to-wet	0 c	0 e	0 d					
9	MSO	DF	Spray-to-wet								

Table 2. Effects of herbicides on postemergence control (0-100%) of smooth crabgrass. 2018. Riverside, CA.

Means followed by the same letter in a column are not significantly different (P = 0.05).

A = 6/10/18

B = 6/24/18

C = 7/9/18

D = 7/9/18

E = 7/24/18

F = 7/24/18

#### Stop #5: Management of Salinity and Rapid Blight Disease on Annual Bluegrass Putting Greens

Marco Schiavon, Pawel Petelewicz, Pawel Orlinski, Chiara Toniatti, Alessio Forconi, Brooke Gomez, and Jim Baird Department of Botany and Plant Sciences University of California, Riverside, CA 92521

#### Objectives:

- 1. To evaluate the efficacy of biostimulant/nutrient products on a Poa annua green to reduce stress caused by irrigation with saline water.
- 2. To evaluate various fungicide treatments for effective Rapid Blight disease (*Labyrinthula terrestris*) on annual bluegrass maintained as a golf course putting green.

#### Materials and Methods:

A 5400-ft<sup>2</sup> research putting green was constructed in 2017. Rootzone was comprised of 8 inches of sand/peat/soil with physical properties conforming to USGA recommendations but simulating a mature putting green with minimum suggested infiltration rate. *Poa annua* was established using aeration cores from Mesa Verde Country Club in Orange County. Due to severe loss of turf in 2017 season, plugs after fall aeration were spread throughout the most injured areas in order to renovate damaged areas. Also, *Poa annua* 'Two Putt' seeded at 2 lbs/ 1000ft<sup>2</sup> in the spring of 2018 to improve turf recovery by the beginning of the trial. During the trial, turf was mowed at 0.125 inches 5 times/week using a triplex mower, topdressed monthly with sand, and received 0.125 lbs N/M and Primo Maxx at 0.125 oz/M every two weeks.

Starting on July 2, 2018, plots were irrigated with saline water (2.0 dS/m) at 130%  $ET_{os}$  replacement. The 60' × 90' area was divided into six 30' × 30'areas. Single plot size was 4×6 ft with 1-ft or no alleys. Each area was watered by sprinkler system every night, for a total of 0.06 in./night. The remaining  $ET_{os}$  is replaced every day by watering with two irrigation methods replicated 3 times inside the study area:

a) Frequent shallow irrigation: plots are hand-watered twice a day (morning+afternoon)

b) Deep irrigation: plots are hand-watered only once in the afternoon.

For salinity alleviation, treatments (Table 1) focused on biostimulants and nutrients, since these types of products helped improve turf quality under saline conditions in previous studies conducted at UCR. Every two weeks, plots were evaluated for turf quality on a scale from 1 = worst to 9 = best, volumetric soil water content (VWC) and soil Electrical Conductivity (ECe) using POGO, and Naturalized Difference Vegetation Index (NDVI) and Dark Green Color Index (DGCI) using Digital Image

Analysis (DIA). Treatments were applied by hand or using a calibrated CO<sub>2</sub> boom sprayer (TeeJet 8004 VS nozzles; 2 gal/1000 ft<sup>2</sup>).

Fungicide treatments were applied every 14 days beginning on July 3, 2018. (before disease symptoms were present) for a total of 8 applications. Treatments were applied using a CO<sub>2</sub>-powered backpack sprayer equipped with TeeJet 8004VS nozzles calibrated to deliver 2 gallons/1000 ft<sup>2</sup>.

Every two weeks plots were evaluated for visual turf quality (1-9; 9=highest), volumetric water content (VWC) and soil electrical conductivity (EC<sub>e</sub>) using POGO, Naturalized Difference Vegetation Index (NDVI) and Dark Green Color Index (DGCI) using Digital Image Analysis (DIA). In addition, injury caused by treatments (0-10; 10=highest), overall turf cover (0-100%), *Poa annua* cover (0-100%) and injury (0-10; 10=highest) as well as Rapid Blight disease pressure (0-100%) were evaluated on biweekly basis starting from July 2, 2018.

#### <u>Results:</u>

Increasing mowing height from the previous year caused bentgrass to take over annual bluegrass. Irrigation regime had the greater effect on bentgrass quality and NDVI, with deep, infrequent irrigation performing better than shallow irrigation (Fig. 1). However, differences in irrigation regimes may be the result of uneven distribution of sand in the rootzone. Treatment did not have a significant impact on turf quality.

No significant effect of treatments was shown on any of the parameters evaluated in this trial (visual quality, total turfgrass cover, disease cover, disease severity within cover, annual bluegrass cover and injury, NDVI, cover (DIA), DGCI, VWC, EC<sub>e</sub> (POGO); results not shown). This is mostly due to decreased annual bluegrass cover within the trial area, as well as to lack of uniformity in terms of its distribution. Furthermore, acervuli of *Colletotrichum cereale,* causing anthracnose, were found within the study area. All of these factors working together contributed to high variability within treatments, resulting in impeded data analysis.

Although soil salinity increased (Table 4), presence of *Labyrinthula terrestris* has not yet been identified.

#### Acknowledgments:

Thanks to the CTLF, Harrell's, OGT, Ocean Organics, Solutions 4Earth, Target, Wilbur-Ellis BASF, Intelligro, NuFarm and Syngenta for supporting this research and/or for providing products.

No.	Treatment	Company	Rate	Frequency (wks)
1	Untreated Control			
2a	NutriMend (10-3-0)	Solutions 4Earth	16 fl oz/M	1
2b	Komodo Pro (0-0-16)		8 fl oz/M	1
3a	StressRx	Ocean Organics	6 oz/M	2
3b	XP Micro		6 oz/M	2
4a	Aquaplex amino	Wilbur-Ellis	4.5 oz/M	2
4b	Nutrio Unlock P&K		1.5 oz/M	2
4c	Puric humic acid		1.5 oz/M	2
5a	Link Fourtyplex (2-0-3)	Wilbur-Ellis	6 oz/M	2
5b	Nutrio Unlock P&K		1.5 oz/M	2
6a	NutriMend (10-3-0)	Solutions 4Earth	16 fl oz/M	1
6b	Komodo Pro (0-0-16)		8 fl oz/M	1
7	Earthmax	Harrell's	4 oz/M	2
8	SWE	Harrell's	4 oz/M	2
9	Max Amino	Harrell's	1 oz/M	2
10	Soil Surge	Harrell's	1.5	1
11	Algae Green	OGT	8.8 oz/M	2
12a	Element 6	Target	3 oz/M	1
12b	Respo Fuel	Target	3 oz/M	1
12c	Minors Fuel	Target	3 oz/M	1
12d	Root Down 18-0-0	Target	3 oz/M	1

## Table 1. Treatment list for the salinity alleviation trial. 2018. Riverside, CA.

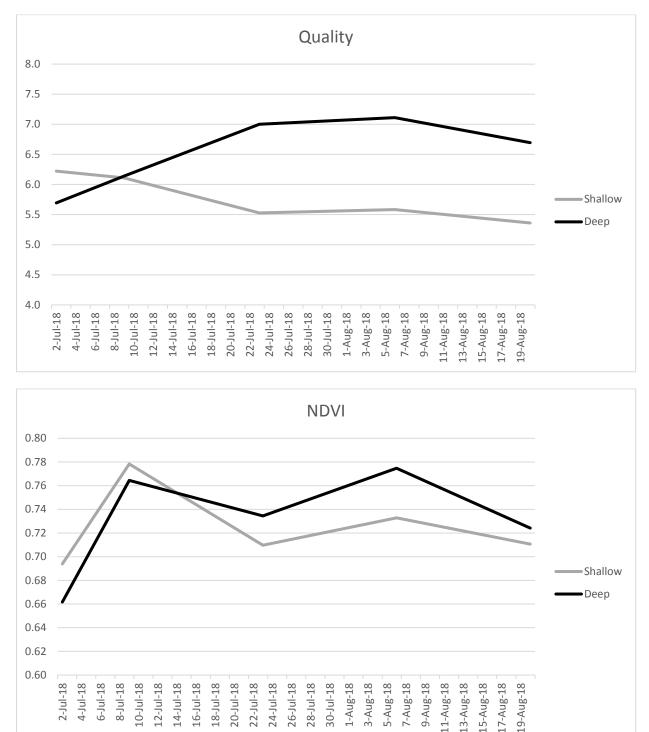


Figure 1. Quality and NDVI of plots hand-watered either every day in the morning and afternoon (shallow), or only in the afternoon (deep). 2018. Riverside, CA.

No.	Treatment	Active ingredient	Company	Rate (oz/M)	Timing <sup>*</sup>	
13	Untreated Control	-	-	-	-	
14	Daconil Action	chlorothalonil, acibenzolar-S-methyl	Syngenta	3.50	A-H	
14	Medallion SC	fludioxonil	Syngenta 1.00		////	
15	Secure Action	fluazinam, acibenzolar-S-methyl	Syngenta	0.50	A-H	
16	Secure Action	fluazinam, acibenzolar-S-methyl	Syngenta	0.50	A-H	
10	Velista	penthiopyrad	Syngenta	0.50	A-11	
17	Secure Action	fluazinam, acibenzolar-S-methyl	Syngenta	0.50	A-H	
	Daconil Action	chlorothalonil, acibenzolar-S-methyl	acibenzolar-S-methyl Syngenta 3.50		////	
18	A18126B	classified	-	0.16	A-H	
19	Maxtima	mefentrifuconazole	BASF	0.80	A-H	
20	Navicon	mefentrifuconazole, pyraclostrobin	BASF	0.85	A-H	
21	Velista	penthiopyrad	Syngenta	0.50	A-H	
22	Insignia	pyraclostrobin	BASF	0.70	A-H	
23	UCR 001	-	-	-	A-H	
	Intelligro Program		1			
	Alude	mono- and dibasic sodium, potassium, and ammonium phosphites	Nufarm	5.50		
	CIVITAS TURF DEFENSE Pre-M1xed	mineral oil	Intelligro	ro 8.50 A		
	Banner Maxx II	propiconazole	Syngenta	1.00		
	Medallion SC	fludioxonil	Syngenta	1.00		
	Alude	mono- and dibasic sodium, potassium, and ammonium phosphites	Nufarm	5.50	В	
	CIVITAS TURF DEFENSE Pre-M1xed	mineral oil	Intelligro	8.50	3.50	
	Alude	mono- and dibasic sodium, potassium, and ammonium phosphites	Nufarm	5.50		
	CIVITAS TURF DEFENSE Pre-M1xed	mineral oil	Intelligro	8.50 C		
	Velista	penthiopyrad	Syngenta	0.30		
24**	Alude	mono- and dibasic sodium, potassium, and ammonium phosphites	Nufarm	5.50	_	
	CIVITAS TURF DEFENSE Pre-M1xed	mineral oil	Intelligro	8.50	D	
	Insignia	pyraclostrobin	BASF	0.90		
	CIVITAS TURF DEFENSE Pre-M1xed	mineral oil	Intelligro	8.50		
	Affirm WDG	polyoxin D zinc salt	Nufarm	0.88	Е	
	Alude	mono- and dibasic sodium, potassium, and ammonium phosphites	Nufarm	5.50		
	Alude	mono- and dibasic sodium, potassium, and ammonium phosphites	Nufarm	5.50	_	
	CIVITAS TURF DEFENSE Pre-M1xed	mineral oil	Intelligro	8.50	F	
	Medallion SC	fludioxonil	Syngenta	1.00		
	Alude	mono- and dibasic sodium, potassium, and ammonium phosphites	Nufarm	5.50		
	CIVITAS TURF DEFENSE Pre-M1xed	mineral oil	Intelligro	8.50	G	
	Velista	penthiopyrad	Syngenta	0.30		

#### Table 2. Fungicide treatments evaluated for Rapid Blight control. Riverside, CA, 2018.

\*\* Continued on the following page

\*\*\* Continued from the previous page

	Alude	mono- and dibasic sodium, potassium, and ammonium phosphites	Nufarm	5.50	
24***	CIVITAS TURF DEFENSE Pre-M1xed	mineral oil	Intelligro	8.50	Н
	Insignia SC	pyraclostrobin	BASF	0.50	

Table 3. Fungicide treatments used on control for salinity alleviation trial. Riverside, CA, 2018.

No.	Treatment	Active ingredient	Company	Rate (oz/M)	Timing <sup>*</sup>
SA	Insignia SC	pyraclostrobin	BASF	0.70	ACEG
5A	Velista	penthiopyrad	Syngenta	0.50	BDFH

#### \*Timing

- A 7/3/2018
- B 7/17/2018
- C 8/1/2018
- D 8/15/2018
- E 8/29/2018
- F 9/12/2018
- G 9/26/2018
- H 10/10/2018

#### Management of Salinity and Rapid Blight Disease Trials Plot Plan

#### (12 F 4) 个N

Rep 1, 2

Α	13	1	7	19	18	5
	14	2	8	20	15	10
	15	3	9	21	23	8
	16	4	10	22	13	2
	17	5	11	23	19	12
	18	6	12	24	17	7
С	18	5	8	22	17	6
	23	11	3	14	24	7
	21	4	6	16	15	2
	24	12	9	19	22	12
	13	10	7	17	14	11
	20	2	1	15	23	9
			•			
Ε	24	12	2	18	21	8

В

D

F

Rep 3, 1

Rep 2, 3

21	8	5	19
16	11	4	15
14	12	3	24
18	10	6	23
13	7	1	17
20	9	2	22

Na	Tractment	E	Ce
No.	Treatment	07/02	08/20
13	Untreated Control	0.56	1.75
14	Daconil Action (3.5 oz/M) + Medallion SC (1.0 oz/M)	0.68	1.43
15	Secure Action (0.5 oz/M)	0.70	1.75
16	Secure Action (0.5 oz/M) + Velista (0.5 oz/M)	0.56	1.47
17	Secure Action (0.5 oz/M) + Daconil Action (3.5 oz/M)	0.80	1.53
18	A18126B (0.16 oz/M)	0.67	1.75
19	Maxtima (0.8 oz/M)	0.58	1.50
20	Navicon (0.85 oz/M)	0.51	1.41
21	Velista (0.5 oz/M)	0.70	1.65
22	Insignia (0.7 oz/M)	0.73	1.35
23	UCR 001	0.67	1.41
24	Intelligro Program	0.72	1.63

#### Table 4. Change of ECe within the Rapid Blight trial. Riverside, CA, 2018.

\*Means followed by the same letter in a column are not significantly different (P=0.05)

#### Stop #6: Broadleaf Herbicide Safety and Water Use on Kurapia Groundcover

Pawel Orlinski and Jim Baird Department of Botany and Plant Sciences University of California, CA 92521

#### **Objective:**

Out of all herbicides registered in California, the most common active ingredients are 2,4-D (264 products), dicamba (246 products), glyphosate (223 products) and MCPP (194 products) (CDPR, 2018). Glyphosate (a non-selective herbicide) aside, usually broadleaf herbicides are formulated in mixes to control a broader spectrum of weeds and most commonly a 3-way mix of 2,4-D, dicamba and MCPP can be found in different proportions. Since the biggest weed management challenge in Kurapia is selectively controlling broadleaf weeds in a broadleaf ground cover, our goal was to test injury and regeneration rate of Kurapia caused by 2,4-D, dicamba, MCPP and MCPA both alone and in mixes.

#### Materials and Methods:

Four single ingredient herbicides alone and in 2- or 3-way mixes were tested on mature Kurapia established in 2015. Herbicides used were: Weedar 64 (46.8% 2,4-D), Diablo (49.41% Dicamba), MCPP-p (26% MCPP) and MCPA-4 (48.58% MCPA). Treatments were based according to a 3-factor simplex-centroid design with additional interior points and are presented in Table 1. Soil was a Hanford fine sandy loam. Herbicides were tank mixed and applied using a CO<sub>2</sub>-powered backpack sprayer with TeeJet 8002VS nozzles calibrated to deliver 1 gal/1000 ft<sup>2</sup>. Experimental design was a randomized block with 4 replications. Plot size was 4 ft x 6 ft with 2-ft alleys. Plots were evaluated for flowering (1 [no flowers] – 9 [best flowering]), Visual quality (1 [worst] – 9 [best]) and injury (%). Ratings were done on the day of application and 1 week after treatment (WAT) before publication of this report. Kai Umeda, Area Turfgrass Extension Agent at University of Arizona, is repeating this study in Phoenix.

#### Results:

Applied herbicides had a significant impact on all measured traits. Almost all herbicides caused complete loss of flowers compared to control within 1 WAT with exception of treatment 3 (Dicamba alone) where still few flowers could be observed. From all treatments applied, 2,4-D alone (treatment 2) had the most significant impact on visual quality drop while for all other treatments no significant differences could be observed. The same treatment also caused the greatest injury, although apart from control, only Dicamba and MCPA (alone and in 2-way mix) had significantly less injury than 2,4-D alone. It is still too early to tell which treatment is most injurious or safest to Kurapia since herbicide effect will most likely differentiate more in time. Results are presented in Table 2.

#### Acknowledgments:

Thanks to Kurapia Inc. for supporting this research and NuFarm for donating herbicides.

#### **References:**

#### CDPR (2018) California Product/Label Database. CDPR. Accessed Sep 1st 2018 https://www.cdpr.ca.gov/docs/label/labelque.htm

Table 1 List of treatments applied in the Kurap	ia broadleaf herbicide safety study. Riverside, CA. 2018.

	Herbicide (rate)					Active ingredient (rate)				Active ingredient (%)			
Treatment number	Weedar 64 (oz/A)	Diablo (oz/A)	MCPP-p (oz/A)	MCPA-4 (oz/A)	2,4-D (oz/A)	Dicamba (oz/A)	MCPP (oz/A)	MCPA (oz/A)	2,4-D	Dicamba	МСРР	МСРА	
1 - Control									_				
2	43.6				16.9				100%				
3		10.9				4.5				100%			
4			43.6				9.4				100%		
5	21.8	5.4			8.5	2.2			79.1%	20.9%			
6	21.8		21.8		8.5		4.7		64.3%		35.7%		
7		5.4	21.8			2.2	4.7			32.2%	67.8%		
8	14.5	3.6	14.5		5.6	1.5	3.1		55.0%	14.5%	30.5%		
9	29.0	1.8	7.3		11.3	0.7	1.6		83.0%	5.5%	11.5%		
10	7.3	7.3	7.3		2.8	3.0	1.6		38.3%	40.4%	21.3%		
11	7.3	1.8	29.0		2.8	0.7	6.2		28.7%	7.6%	63.7%		
12				43.6				17.3				100%	
13	21.8			21.8	8.5			8.6	49.1%			50.9%	
14		5.4		21.8		2.2		8.6		20.3%		79.7%	
15	14.5	3.6		14.5	5.6	1.5		5.8	43.4%	11.5%		45.1%	
16	29.0	1.8		7.3	11.3	0.7		2.9	75.4%	5.0%		19.6%	
17	7.3	7.3		7.3	2.8	3.0		2.9	32.3%	34.1%		33.6%	
18	7.3	1.8		29.0	2.8	0.7		11.5	18.5%	4.9%		76.7%	

	Flowering			Vi	Visual Quality					Injury (%)			
Treatment	Initial 1 WAT		Initia	Initial 1 WAT		Init	Initial		AT				
1	7.5	а	6.8	а	7.3	а	7.0	а	0	а	0.00	а	
2	5.8	а	1.0	С	6.8	а	5.0	b	0	а	6.50	С	
3	7.5	а	2.0	b	7.3	а	6.5	ab	0	а	0.25	ab	
4	6.8	а	1.0	С	7.5	а	6.0	ab	0	а	1.50	abc	
5	6.0	а	1.0	С	6.5	а	5.5	ab	0	а	3.50	abc	
6	7.8	а	1.0	С	7.3	а	5.5	ab	0	а	2.50	abc	
7	7.3	а	1.0	С	7.3	а	5.8	ab	0	а	1.00	abc	
8	6.8	а	1.0	С	6.8	а	5.8	ab	0	а	2.50	abc	
9	6.0	а	1.0	С	7.3	а	5.5	ab	0	а	5.00	abc	
10	7.5	а	1.0	С	7.8	а	6.0	ab	0	а	1.00	abc	
11	7.8	а	1.0	С	7.8	а	5.8	ab	0	а	2.25	abc	
12	6.0	а	1.0	С	7.3	а	6.5	ab	0	а	0.00	а	
13	6.0	а	1.0	С	7.0	а	5.5	ab	0	а	5.75	bc	
14	8.0	а	1.0	С	7.5	а	6.5	ab	0	а	0.25	ab	
15	6.0	а	1.0	С	6.8	а	5.5	ab	0	а	3.75	abc	
16	6.5	а	1.0	С	6.8	а	5.8	ab	0	а	2.00	abc	
17	6.8	а	1.0	С	7.3	а	5.8	ab	0	а	2.00	abc	
<u>18</u>	6.3	а	1.0	С	7.0	а	5.5	ab	0	a	1.75	abc	

Table 2 Effect of herbicides on Flowering, Visual Quality and Injury on Kurapia groundcover. Riverside, CA. 2018.

Means followed by the same letter in a column are not significantly different (*P*=0.05).

Plot plan  $\rightarrow N$ 

7	8	8	16	14		12	15	
6	9	4	12	6	2	9	7	3
	10			11	16			18
5	11	15		3	9			8
	12	1		17	12			2
		7	9		5			13
		17	2	13				
			13	15				
4	13	3	10	7			1	
3	14	11	18		1			16
	15	14	5	10				
	16			18		5		6
2	17			4		17	10	11
1	18		6	8		4		14

#### Stop #7: Wetting Agents for Water Conservation on Bermudagrass Turf

Marco Schiavon, Chiara Toniatti, Pawel Orlinski, Alessio Forconi, and Jim Baird Department of Botany and Plant Sciences University of California, CA 92521

#### Justification and Objectives:

Previous research has demonstrated that wetting agents are one of the most important products in a turfgrass water conservation program. Furthermore, Revolution (Aquatrols) and TriCure AD (Mitchell Products) have proven to be among the top products for reducing localized dry spots (LDS) under deficit irrigation. In this study, we aimed to identify "cost effective" products that can help conserve water on large scale areas such as bermudagrass fairways subjected to 45, 55, and 65%  $ET_{os}$  irrigation replacement.

#### Methods:

The study is conducted at the UC Riverside turfgrass research facility in Riverside, CA on mature hybrid bermudagrass 'Tifway II' established in 2017. The 60' x 90' field is divided into 12 20' x 20' plots. From June thru October each year, the plots receive either 45, 55, or, 65% of previous week ET<sub>os</sub> by hand watering to maximize water distribution uniformity as determined by an on-site CIMIS station. Treatments are arranged in a split-plot design with twelve wetting agent treatments (plot size 24 ft<sup>2</sup>) randomized within ETos replacement plots and 4 replicates. Treatments (Table 1) are applied according to company recommendations beginning on May 23 each year. Treatments will be tested against an untreated control and Revolution that will serve as "UCR standard". A 2-wk 'conditioning period' followed first application, with deficit irrigation starting on June 6. The study receives 5 lb N/M/year and is mowed at 0.5 in. Spray treatments are applied using a CO<sub>2</sub>-powered hand boom sprayer equipped with TeeJet 8004VS nozzles and output of 2 gal/M. All treatments are irrigated with ca. 0.25 in. of water following application with water coming from the previous week's irrigation budget. Every two weeks, plots are evaluated for turf quality on a scale from 1 = worst to 9 = best, Normalized Difference Vegetation Index (NDVI) using a GreenSeeker instrument, volumetric soil water content (VWC) using time domain reflectometry (TDR), and dark green color index (DGCI) as well as percent cover using Digital Image Analysis (DIA). Leaf samples are collected monthly from May until October to determine proline content in the tissues. Double ring infiltrometer test is also performed monthly from May until October. Visual turf quality and % green cover using DIA will also be taken to measure the effect of wetting agent products on bermudagrass dormancy and green-up in late fall and early spring.

#### <u>Results</u>

No differences in treatments were found until the end of July, when plots started show differences when irrigated at 55% and 45% ET<sub>os</sub>. While at 55% ET<sub>os</sub> Forte+Brilliance

and Passage appear to achieve the best quality and NDVI (Table 2 and 3), when irrigation is further reduced to 45%  $ET_{os}$ , TriCure AD and Revolution had the greatest impact on bermudagrass performance (Tables 2 and 3). All plots watered at 55%  $ET_{os}$  with the exception of control never dropped below an acceptable quality level of 6; however, at 45%  $ET_{os}$  Forte + CounterAct Retain and MPX5 dropped below acceptable quality levels in 2 out of 8 rating dates. Sufficient quality was always sustained at 65%  $ET_{os}$  even by the control, and no statistical differences were detectable between treatments (data not shown).

#### **Acknowledgments**

Thanks to the CTLF for funding this research and Aquatrols, Exacto, Harrell's, Mitchell Products, Numerator Tech, and Precision Laboratories for providing products.

Treatment	Rate	Company	Frequency (weeks)
Untreated control			
Revolution	6 oz/M	Aquatrols	4
ACA001	4 oz/M	Aquatrols	4
TriCure AD	6 oz/M	Mitchell Products	4
MPX-5	3 oz/M	Mitchell Products	4
Forte + CounterAct Retain	0.37 oz/M + 3 oz/M	Simplot	4
Forte + Brilliance	0.37 oz/M + 3 oz/M	Simplot	4
Aquimax Turf Lateral	8 oz/M (initial)/ 4 oz/M (subsequent)	Exacto	4
Passage	6 oz/M	Numerator Tech	4
Vivax	5 oz/M	Precision Laboratories	4
Cascade Plus	8 oz/M (initial)/ 4 oz/M (subsequent)	Precision Laboratories	4
Hydro90+Symphony	3 oz/M + 3 oz/M	Harrell's	4

#### Table 1. Treatment list for the wetting agent trial (2018-2019) at UCR.

Treatment		55% ET <sub>os</sub>				45% ET	OS
	7/24	8/7	8/21		7/24	8/7	8/21
Untreated control	5.25b	5.75c	5.25d		4.75b	6.25a	4.5b
Revolution	6a	7ab	7ab		6a	6a	6.5a
ACA001	6a	7ab	6.50abc		6a	6.75a	6a
TriCure AD	6a	6.75ab	6.75abc		6a	6.5a	6.75a
MPX-5	5.75a	6.50abc	6.50abc		5.75a	6.25a	5.5ab
Forte + CounterAct Retain	6a	6.50abc	6.50abc		5.75a	6.25a	5.75ab
Forte + Brilliance	6a	6.75ab	7.50a		6a	6.5a	6a
Aquimax Turf Lateral	6a	6.25bc	5.75cd		6a	6.25a	6.5a
Passage	6a	7.25a	7.25a		6a	6.5a	6.25a
Vivax	6a	7.25a	6.75abc		5.75a	6.25a	6.5a
Cascade Plus	5.75a	6.50abc	6.00bcd		6a	6.75a	6.5a
Hydro90+Symphony	6a	7ab	6.75abc		5.75a	6.25a	6.25a

 
 Table 2. Visual quality of wetting agent treated plots hand-watered at 55% and 45
 ET<sub>os</sub>.

#### Table 3. NDVI of wetting agent treated plots hand-watered at 55% and 45 ETos.

Table 3. NDVI of wetting agent treated plots hand-watered at 55% and 45 ET <sub>os</sub> .									
	55% ET <sub>os</sub>			45% ET <sub>os</sub>					
7/24	8/7	8/21	7/24	8/7	8/21				
0.61b	0.63c	0.56b	0.52d	0.56c	0.51d				
0.67a	0.76a	0.68a	0.66a	0.70a	0.67a				
0.67a	0.73ab	0.65a	0.62abc	0.65ab	0.63abc				
0.66a	0.73ab	0.69a	0.63ab	0.70a	0.67a				
0.65a	0.74ab	0.68a	0.55cd	0.62abc	0.58bcd				
0.63ab	0.71ab	0.67a	0.56bcd	0.58bc	0.56cd				
0.65a	0.75a	0.70a	0.59abcd	0.67a	0.64abc				
0.64ab	0.69b	0.64a	0.62abc	0.68a	0.66ab				
0.66a	0.75a	0.68a	0.60abc	0.62abc	0.61abc				
0.64ab	0.72ab	0.68a	0.59abc	0.68a	0.66ab				
0.64ab	0.71ab	0.67a	0.61abc	0.67a	0.66ab				
0.64ab	0.71ab	0.67a	0.62abc	0.69a	0.63abc				
	7/24 0.61b 0.67a 0.67a 0.66a 0.65a 0.63ab 0.65a 0.64ab 0.64ab 0.64ab	55% ETos           7/24         8/7           0.61b         0.63c           0.67a         0.76a           0.67a         0.73ab           0.66a         0.73ab           0.65a         0.74ab           0.63ab         0.71ab           0.65a         0.75a           0.64ab         0.69b           0.64ab         0.72ab           0.64ab         0.71ab	55% ET <sub>os</sub> 7/24         8/7         8/21           0.61b         0.63c         0.56b           0.67a         0.76a         0.68a           0.67a         0.73ab         0.65a           0.66a         0.73ab         0.69a           0.65a         0.74ab         0.68a           0.65a         0.74ab         0.68a           0.65a         0.71ab         0.67a           0.65a         0.75a         0.70a           0.65a         0.75a         0.64a           0.66a         0.75a         0.68a           0.64ab         0.69b         0.64a           0.64ab         0.72ab         0.68a           0.64ab         0.71ab         0.67a	$\begin{array}{c c c c c c c c c c c c c c c c c c c $	$\begin{array}{c c c c c c c c c c c c c c c c c c c $				

#### Stop #8a: Evaluation of Fungicides for Control of *Pythium* Blight Disease on Perennial Ryegrass Turf

Pawel Petelewicz and Jim Baird Department of Botany and Plant Sciences University of California, Riverside, CA 92521

#### Objectives:

This study was conducted to evaluate ability of sixteen different fungicide treatments to control *Pythium* Foliar Blight disease preventatively on perennial ryegrass (*Lolium perenne*) turf maintained as an overseeded golf course fairway.

#### Materials and methods:

The study was conducted on mature 'Princess-77' bermudagrass turf overseeded with 'Wicked' perennial ryegrass (Lolium perenne) on August 10, 2018 at 1,600 lbs/A. Soil was Hanford fine sandy loam. Five days prior to overseeding, the study area was Turflon 16 sprayed with tank-mix of at oz/A and Reward at 32 oz/A. Furthermore, the day before seeding, turf was verticut and scalped followed by of application Primo Maxx at 0.5 oz/1000 ft<sup>2</sup> to the mat. Turf was mowed 3 days/wk at 0.5 inches starting 14 days after overseeding. Twelve days after trial initiation, silt fence was mounted around the study area to decrease air movement and help incite disease activity. Experimental design was a randomized block with 4 replications. Plot size was 4×6 ft with 2-ft alleys.

Total of 16 fungicide treatments (including untreated control) were applied as described in Table 1 beginning on August 10, 2018. Initial treatment was applied to turf directly before the sowing of the seeds. Treatments were applied using a  $CO_2$ -powered backpack sprayer with TeeJet 8004VS nozzles calibrated to deliver 2 gallons/1000 ft<sup>2</sup>.

#### <u>Results:</u>

Unfortunately for this experiment, weather conditions were not conducive for disease development leading up to publication of this report.

#### Acknowledgments:

Thanks to Bayer, PBI-Gordon, and Syngenta for supporting this research and/or for providing products.

No.	Treatment	Active ingredient	Company	Rate (oz/M)	Total applications (frequency)	Timing*
1	Untreated Control	-	-	-	-	-
2	Heritage Action	azoxystrobin, acibenzolar-S-methyl	Syngenta	0.40	2 (10 days)	AB
3	Subdue Maxx	mefenoxam	Syngenta	1.00	4 (14 days)	ACEF
4	Banol	propamocarb hydrochloride	Bayer	2.00	4 (14 days)	ACEF
5	Banol	propamocarb hydrochloride	Bayer	2.00	4 (14 days)	AE
	Chipco Signature	aluminium-tris	Bayer	4.00		CF
	Banol	propamocarb hydrochloride	Bayer	2.00		AE
6	Signature XTRA Stressgard	aluminium-tris	Bayer	4.00	4 (14 days)	CF
7	Banol	propamocarb hydrochloride	Bayer	2.00	4 (14 days)	AE
/	Segway	cyazofamid	PBI- Gordon	0.90	4 (14 days)	CF
8	Segway	cyazofamid	PBI- Gordon	0.90	4 (14 days)	ACEF
9	Segway	cyazofamid	PBI- Gordon	0.45	1 (14 <sup>th</sup> day only)	С
10	Segway	cyazofamid	PBI- Gordon	0.90	1 (21 <sup>th</sup> day only)	D
11	UCR 001	classified	-	-	1 (14 <sup>th</sup> day only)	С
12	UCR 001	classified	-	-	1 (21 <sup>th</sup> day only)	D
13	UCR 002	classified	-	-	4 (14 days)	ACEF
14	UCR 002	classified	-	-	4 (14 days)	ACEF
15	UCR 002	classified	-	-	4 (14 days)	ACEF
16	UCR 002	classified	-	-	4(14 dovo)	ACEF
10	UCR 003	classified	-	-	4 (14 days)	AGEF

Table 1. Treatments evaluated in Pythium Blight Fungicide trial. Riverside, CA, 2018.

#### \*Timing

А	8/10/2018	Initial
В	8/20/2018	10 DAIT**
С	8/24/2018	14 DAIT**
D	8/31/2018	21 DAIT**
Е	9/7/2018	28 DAIT**
F	9/21/2018	42 DAIT**

\*\*DAIT - days after initial treatment / overseeding

## Pythium Blight Fungicide Trial Plot Plan

101	102	103	104	105	106	107	108	109	110	111	112	113
Trt 1	Trt 2	Trt 3	Trt 4	Trt 5	Trt 6	Trt 7	Trt 8	Trt 9	Trt 10	Trt 11	Trt 12	Trt 13
201	202	203	204	205	206	207	208	209	210	211	212	213
Trt 7	Trt 5	Trt 9	Trt 12	Trt 1	Trt 13	Trt 6	Trt 3	Trt 10	Trt 2	Trt 16	Trt 15	Trt 14
301	302	303	304	305	306	307	308	309	310	311	312	313
Trt 4	Trt 15	Trt 8	Trt 16	Trt 11	Trt 14	Trt 3	Trt 9	Trt 1	Trt 10	Trt 7	Trt 5	Trt 12
401	402	403	404	405	406	407	408	409	410	411	412	413
Trt 10	Trt 5	Trt 12	Trt 9	Trt 14	Trt 2	Trt 8	Trt 16	Trt 6	Trt 11	Trt 15	Trt 4	Trt 13
501	502	503	504	505	506	507	508	509	510	511	512	
Trt 8	Trt 16	Trt 2	Trt 15	Trt 4	Trt 13	Trt 6	Trt 11	Trt 3	Trt 14	Trt 1	Trt 7	

#### (12 E 11 N) 个N

#### Stop #8b: Evaluation of Plant Growth Regulators (PGRs) on Bermudagrass Turf

Pawel Petelewicz, Brooke Gomez, Pawel Orlinski, and Jim Baird Department of Botany and Plant Sciences, University of California, Riverside, CA 92521

#### **Objectives:**

These studies were conducted to quantify effects of two plant growth regulators (PGRs) on growth regulation, injury and visual turfgrass quality on bermudagrass (*Cynodon* spp.) maintained as a golf course fairway or athletic field.

#### Materials and methods:

The study was conducted on mature 'Princess 77' (Plot 12 E 19 E and Plot 12 E 11 S) bermudagrass turf on a Hanford fine sandy loam. Turf was mowed 3 days/wk at 0.5 inches and received 0.5 lbs N/1000 ft<sup>2</sup> every 6 weeks for a target of 5 lbs N/1000 ft<sup>2</sup>/yr.

Plant growth regulator (PGR) treatments were applied every 14 days beginning on July 22, 2018 (12 E 19 E) and August 15, 2018 (12 E 11 S) for a total of 4 applications. Treatments were applied using a CO<sub>2</sub>-powered backpack sprayer equipped with TeeJet 8002VS nozzles calibrated to deliver 1 gallon/1000 ft<sup>2</sup>. Experimental design was a randomized block with 4 replications. Plot size was  $4 \times 10$  ft with 2-ft alleys.

Plots were evaluated for visual turf quality (1-9; 9=highest), visual green color intensity (1-9; 9=highest), injury caused by treatments (0-10; 10=highest), NDVI and DIA on biweekly basis starting from July 17, 2018 (12 E 19 E) and August 13, 2018 (12 E 11 S). In addition, clipping yield collection was performed every two weeks, before treatments were applied.

#### <u>Results:</u>

No significant differences were found among the treatments in terms of visual turf quality, visual green color intensity, NDVI and DGCI or turf cover (DIA) in both trials by September 5, 2018 (Tables 1 and 2). In general, visual turf quality, color and NDVI increased in both studies since the time of initial applications. This was mostly due to improved maintenance practices on those plots.

On the other hand, in the trial conducted on 12 E 19 E plot (Table 3), a significant decrease in clipping yield production was shown with Primo Maxx on August 13, 2018 (4 WAIT).

#### Acknowledgments:

Thanks to NuFarm and Syngenta for supporting this research and for providing products.

· · ·,					
No.	Treatment	Active ingredient	Company	Rate (oz/A)	Timing*
1	Untreated Control	-	-	-	-
2	Anuew	prohexadione-calcium	NuFarm	12	ABCD
3	Anuew	prohexadione-calcium	NuFarm	24	ABCD
4	Primo Maxx	trinexapac-ethyl	Syngenta	11	ABCD

## Table 1. Treatments evaluated in Plant Growth Regulators (PGRs) trials. Riverside, CA, 2018.

#### \*Timing (12 E 11 S)

	 •
А	8/15/2018
В	8/29/2018
С	9/12/2018
D	9/26/2018

#### <sup>\*</sup>Timing (12 E 19 E)

А	7/22/2018
В	8/1/2018
С	8/15/2018
D	8/29/2018

#### Plant Growth Regulators (PGRs) Trials Plot Plans

#### (12 E 11 S) 个N

101	102	103	104	201	202	203	204
Trt 1	Trt 2	Trt 3	Trt 4	Trt 2	Trt 1	Trt 4	Trt 3
301	302	303	304	401	402	403	404

#### (12 E 19 E) →N

204	203	202	201	104	103	102	101
Trt 3	Trt 1	Trt 2	Trt 4	Trt 4	Trt 3	Trt 2	Trt 1
S							
404	403	402	401	304	302	303	301
Trt 1	Trt 2	Trt 4	Trt 3	Trt 2	Trt 4	Trt 1	Trt 3

Table 2. Effect of plant growth regulators (PGRs) on visual turf quality (1-9; 9=highest), injury caused with treatments (0-10; 10=highest), visual green color intensity (1-9; 9=highest), NDVI and clipping yield (CY; g) of bermudagrass on 12 E 11 S plot. Riverside, CA, 2018.

CA, 2010.							
No.	Treatment	Quality	Quality	Color	Color	NDVI	NDVI
		08/13	08/27	08/13	08/27	08/13	08/27
1	Untreated Control	4.3*	6.0*	5.5*	6.5*	0.63*	0.79*
2	Anuew (12 oz/A)	4.8	6.5	6.0	6.3	0.65	0.78
3	Anuew (24 oz/A)	4.5	6.8	5.8	6.5	0.65	0.79
4	Primo Maxx (11 oz/A)	3.8	6.5	5.8	6.3	0.61	0.78
No.	Treatment	CY		CY		Injury	
		08/13		08/27		08/27	
1	Untreated Control	8.6*		7.40*		0.3*	
2	Anuew (12 oz/A)	7.1		6.82		0.3	
3	Anuew (24 oz/A)	11.4		7.35		0.3	
4	Primo Maxx (11 oz/A)	10.6		7.28		0.3	

\*Means not followed by any letter in a column are not significantly different (P=0.05)

Table 3. Effect of plant growth regulators (PGRs) on visual turf quality (1-9; 9=highest), injury caused with treatments (0-10; 10=highest), visual green color intensity (1-9; 9=highest), NDVI and clipping yield (CY; g) of bermudagrass on 12 E 19 E plot. Riverside, CA, 2018.

CA,	2010.						
No.	Treatment	Quality 07/17	Quality 08/27	Color 07/17	Color 08/27	NDVI 07/17	NDVI 08/27
1	Untreated Control	5.0*	6.25*	5.3*	6.5*	0.57*	0.78*
2	Anuew (12 oz/A)	4.8	6.25	5.0	6.5	0.55	0.77
3	Anuew (24 oz/A)	4.5	7.00	4.8	7.5	0.58	0.79
4	Primo Maxx (11 oz/A)	4.8	6.75	4.8	7.0	0.56	0.77
No.	Treatment	CY	CY		Injury		Injury
		07/17		08/13	07/30		08/27
1	Untreated Control	2.60		3.09 A**	0.3*		0.0*
2	Anuew (12 oz/A)	1.65		2.18 A	0.5		0.3
3	Anuew (24 oz/A)	2.15		1.84 AB	1.0		0.3
4	Primo Maxx (11 oz/A)	2.11		0.50 B	0.8		0.8

\*Means not followed by any letter in a column are not significantly different (P=0.05)

\*\*Means followed by the same letter in a column are not significantly different (P=0.05)

#### Stop #8c: Evaluation of Herbicides and Plant Growth Regulators (PGRs) for Annual Bluegrass Control in Creeping Bentgrass Putting Greens in Southern California

Pawel Petelewicz and Jim Baird Department of Botany and Plant Sciences University of California, Riverside, CA 92521

#### **Objectives:**

This study was conducted to evaluate various rates and formulations of several herbicides and plant growth regulators (PGRs) to control annual bluegrass (*Poa annua*) in creeping bentgrass (*Agrostis stolonifera*) maintained as a golf course putting green in Southern California.

#### Materials and methods:

The study was conducted on a practice green at Bel-Air Country Club in Los Angeles, CA. The green was mature creeping bentgrass (*Agrostis stolonifera*) 'Pure Distinction' on a sand-based rootzone. Target weed was annual bluegrass (*Poa annua*). Total of 16 herbicide and plant growth regulators (PGRs) treatments (including untreated control) were applied as described in Table 1 starting on May 1, 2017. Treatments were applied with CO<sub>2</sub>-powered backpack sprayer equipped with TeeJet 8004VS nozzles and calibrated to deliver 2 gallons/1000 ft<sup>2</sup>. The green was irrigated with 0.1-0.2 inches of water immediately following each application. Experimental design was a complete randomized block with 4 replications. Plot size was 4×6 ft with 2-ft alleys. Plots were evaluated biweekly for annual bluegrass cover (0-100 %), turfgrass injury (0-100%) caused by treatments, and green color (1-9; 9=darkest) starting from May 1, 2017.

#### Results:

No statistical differences were found between untreated control and other treatments during first seven rating events in 2017 in terms of *P. annua* cover except for June 12 and July 24 when PoaCure EC at 0.3% v/v applied with Weed Wand applicator caused a significant decrease in target weed cover. Also, weed cover in this treatment persisted in the lowest level among all treatments until April 2, 2018 (data not shown). Beginning August 7, 2017, PoaCure EC at 0.6 and 1.2 oz/M, together with Musketeer at 15 oz/A and Trimmit at 8 oz/A decreased *P. annua* cover when compared to control. However, starting from August 21, 2017 until the most recent rating date, all PoaCure treatments significantly reduced annual bluegrass cover in comparison to untreated control even though no PoaCure applications were made in 2018. In general, PGRs showed very good *P. annua* suppression when compared to control, but starting on January 16, 2018 control with PGRs was not as effective as with PoaCure or HM-0814 treatments at 3 oz/M and 6 oz/M, which started showing significant weed control effects beginning October 30, 2017 (Fig. 1).

No significant turfgrass injury was shown with any rate of PoaCure EC until October 30, following re-application in the fall. It is important to note that re-application of PoaCure in the same calendar year was neither needed nor recommended according to the label. Following repeat applications in the fall, injury symptoms mounted, especially at higher rates, until the point where the damage caused was severe. However, in spring of 2018 plots showed rapid recovery from injury with PoaCure, which lead not only to full turf recovery demonstrated on May 14, 2018 (Fig. 2), but also increased turf quality (data not shown). HM-0814 treatments started showing significant injury on June 24, 2017 at 3 and 6 oz/M, and again on October 16, 2017 and persisting until April 2, 2018. Besides thinning, HM-0814 caused discoloration best described as 'coffee staining' on the foliage. Those symptoms persisted until December 11 and reappeared after spring application in 2018. In the winter, those plots were slightly lime green in color. Injury caused by PGRs was first seen May 30, 2017 and increased with time until November 27, when turf started to recover. With reapplication of PGRs in 2018 injury also reappeared and mounted. The highest level of injury among PGRs so far was caused by Cutless at 24.6 oz/M, with the highest injury peak on November 27, 2017, but even the 1/2x rate caused significant injury. At the same time, there was no PGR treatment causing injury below 25%. PGR treatments also caused turf darkening which was more permanent than discoloration caused by HM-0814 (data not shown).

Best performance in terms of *P. annua* suppression among PGRs was seen with Trimmit at 8 oz/A and Musketeer at 15 oz/A, which was comparable to PoaCure EC at 0.3 oz/M, until January 16, 2018, when Poa infestation started becoming more pronounced than in 2017 season. Both PGR treatments caused injury (Fig. 2), symptoms of which increased over time, as well as significant turf darkening which may be desirable on putting greens (data not shown).

PoaCure didn't show any undesirable effects until fall 2017 re-application when recommended rates were doubled (0.6 oz/M applied 6 times in spring and re-applied 6 times in fall; 1.2 oz/M applied 3 times in spring and re-applied 3 times in fall) totaling 7.2 oz/M. Re-application of PoaCure in such a short time interval was not necessary in this study and is not prescribed on the label. Rather, we wanted to determine the effects of over application on weed control and bentgrass safety (Fig. 2). Considering this fact and persisting annual bluegrass control at the highest level without 2018 reapplication, PoaCure has provided the best overall combination of Poa control and bentgrass safety among all treatments evaluated.

#### Acknowledgments:

Thanks to Brian Sullivan and Justin DePippo, Bel-Air Country Club, Moghu Research Center Ltd., Helena Chemical, SePRO and Syngenta for supporting this research and/or for providing products.

No.	Treatment	Active ingredient	Company	Rate	Frequency (wks)	Number of applications	Timing*
1	Untreated Control	-	-	-	-	-	-
2	PoaCure EC	methiozolin	Moghu	0.3 oz/M	2	6; 6 (12)	A-F; L-R***
3	PoaCure EC	methiozolin	Moghu	0.6 oz/M	2	6; 6 (12)	A-F; L-R***
4	PoaCure EC	methiozolin	Moghu	1.2 oz/M	2	3; 3 (6)	A-C; L-N***
5	PoaCure EC	methiozolin	Moghu	0.3% v/v	2	6; 6 (12)	A-F; L-R***
6	HM-0814	cumyluron	Helena	1.5 oz/M	4	2; 2 (4)	A, C; L, N
7	HM-0814	cumyluron	Helena	3 oz/M	4	2; 2 (4)	A, C; L, N
8	HM-0814	cumyluron	Helena	6 oz/M	4	2; 2 (4)	A, C; L, N
9	Cutless	flurprimidol	SePRO	6.1 oz/A	2	15	A-O
10	Cutless	flurprimidol	SePRO	15 oz/A	2	15	A-O
11	Cutless	flurprimidol	SePRO	24.6 oz/A	2	15	A-O
12	Legacy	flurprimidol, trinexapac- ethyl	SePRO	10 oz/A	2	15	A-O
13	Musketeer	flurprimidol, paclobutrazol, trinexapac- ethyl	SePRO	15 oz/A	2	15	A-O
14	Trimmit	paclobutrazol	Syngenta	4 oz/A	2	15	A-O
15	Trimmit	paclobutrazol	Syngenta	6 oz/A	2	15	A-O
16	Trimmit	paclobutrazol	Syngenta	8 oz/A	2	15	A-O

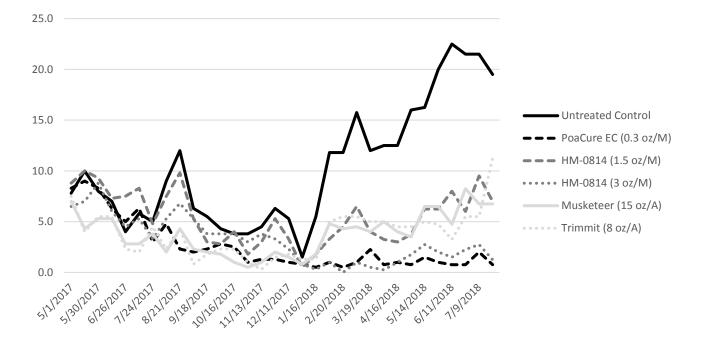
 Table 1. Treatments evaluated for annual bluegrass (Poa annua) control and application timing. Bel-Air CC, Los Angeles, CA, 2017-18.

\*\*Treatment No. 5 applied using Weed Wand applicator.

\*\*\*PoaCure treatments (No. 2 to 5) were not applied in 2018 season.

#### \*Timing:

	•	
А	5/1/2017	4/30/2018
В	5/15/2017	5/14/2018
С	5/30/2017	5/29/2018
D	6/12/2017	6/11/2018
Е	6/26/2017	6/25/2018
F	7/10/2017	7/9/2018
G	7/24/2017	7/23/2018
Н	8/7/2017	8/6/2018
Ι	8/21/2017	8/20/2018
J	9/5/2017	9/4/2018
Κ	9/18/2017	9/17/2018
L	10/2/2017	10/1/2018
М	10/16/2017	10/15/2018
Ν	10/30/2017	10/29/2018
0	11/13/2017	11/12/2018
Ρ	11/27/2017	
R	12/11/2017	



**Figure 1**. Effect of chosen herbicides and plant growth regulators (PGRs) on annual bluegrass cover (0-100%; y-axis). 2017-18. Bel-Air Country Club, Los Angeles, CA.

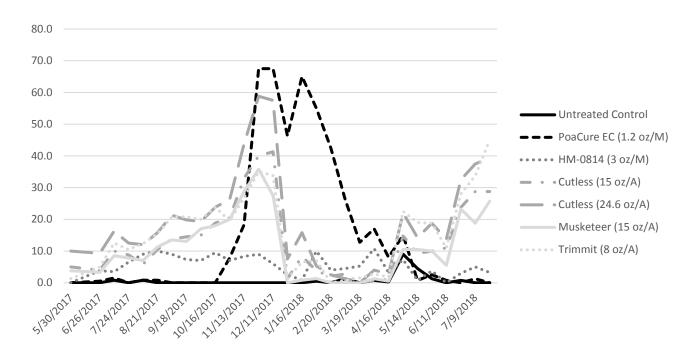


Figure 2. Effect of chosen herbicides and plant growth regulators (PGRs) on creeping bentgrass injury (0-100%; y-axis). 2017-18. Bel-Air Country Club, Los Angeles, CA.

# Save the Date

# UCR Turfgrass & Landscape Research Field Day Thursday, September 12, 2019

See you then!

